
City of Oxford, Georgia

Financial Statements For the Year Ended June 30, 2017

City of Oxford, Georgia

Financial Statements For the Year Ended June 30, 2017



City of Oxford, Georgia Financial Report June 30, 2017

TABLE OF CONTENTS

INTRODUCTORY SECTION	Exhibit No.	Page No.
Principal Officials		
FINANCIAL SECTION		
Independent Auditor's Report		
Management's Discussion and Analysis		i-viii
Basic Financial Statements:		
Statement of Net Position	1	1
Statement of Activities	2	2
Balance Sheet - Governmental Funds	3	3
Reconciliation of the Governmental Funds Balance Sheet to the Statement of Net Position	3.1	4
Statement of Revenues, Expenditures and Changes in Fund Balances - Governmental Funds	4	5
Reconciliation of the Statement of Revenues, Expenditures and Changes in Fund Balances of Governmental Funds to the Statement of Net Activities	4.1	6
Statement of Net Position - Proprietary Funds	5	7
Statement of Revenues, Expenses and Changes in Fund Net Position - Proprietary Funds	6	8
Statement of Cash Flows - Proprietary Funds	7	9-10
Notes to the Financial Statements		11-28
Required Supplementary Information: Schedule of Revenues, Expenditures and Changes in Fund Balance - Budget (GAAP Basis) and Actual - General Fund		29
Schedule of Changes in the Net Pension Liability and Related Ratios Schedule of Contributors		30
Notes to Required Supplementary Informations		31

City of Oxford, Georgia Financial Report June 30, 2017

TABLE OF CONTENTS

Supplemental Schedules:	Schedule No.	Page No.
General Fund - Schedule of Revenues - Budget and Actual	1	32
General Fund - Schedule of Operating Expenditures - Budget and Actual	2	33-34
COMBLIANCE SECTION		Page No.
COMPLIANCE SECTION		
Report on Compliance and on Internal Control over Financial		35-36
Reporting Based on an Audit of Financial Statements Performed		
in Accordance with Government Auditing Standards		
Schedule of Projects Constructed with Special Purpose Sales Tax		37

Introductory Section



City of Oxford, Georgia Principal Officials

Council Members 2017

Jerry D. Roseberry

James H. Windham

Council member

Sarah Davis

Council member

David Eady

Council member

George R. Holt

Mike Ready

Council member

Council member

Melvin O. Baker

City Manager Bob Schwartz Council member

City Clerk Lauran Willis

Financial Section



Treadwell, Tamplin & Co.

Certified Public Accountants A Limited Liability Partnership

157 West Jefferson Street Madison, Georgia 30650 Ph: 706-342-1040 Fax: 706-342-1041

INDEPENDENT AUDITOR'S REPORT

To the Mayor and City Council of the City of Oxford, Georgia

Report on the Financial Statements

We have audited the accompanying financial statements of the governmental activities, the business-type activities, each major fund, and the remaining fund information of City of Oxford, Georgia, as of and for the year ended June 30, 2017, and the related notes to the financial statements, which collectively comprise the City's basic financial statements as listed in the table of contents.

Management's Responsibility for the Financial Statements

Management is responsible for the preparation and fair presentation of these financial statements in accordance with accounting principles generally accepted in the United States of America; this includes the design, implementation, and maintenance of internal control relevant to the preparation and fair presentation of financial statements that are free from material misstatement, whether due to fraud or error.

Auditor's Responsibility

Our responsibility is to express opinions on these financial statements based on our audit. We conducted our audit in accordance with auditing standards generally accepted in the United States of America and the standards applicable to financial audits contained in *Government Audits Standards*, issued by the Comptroller General of the United States. Those standards require that we plan and perform the audit to obtain reasonable assurance about whether the financial statements are free from material misstatement.

An audit involves performing procedures to obtain audit evidence about the amounts and disclosures in the financial statements. The procedures selected depend on the auditor's judgment, including the assessment of the risks of material misstatement of the financial statements, whether due to fraud or error. In making those risk assessments, the auditor considers internal control relevant to the entity's preparation and fair presentation of the financial statements in order to design audit procedures that are appropriate in the circumstances, but not for the purpose of expressing an opinion on the effectiveness of the entity's internal control. Accordingly, we express no such opinion. An audit also includes evaluating the appropriateness of accounting policies used and the reasonableness of significant accounting estimates made by management, as well as evaluating the overall presentation of the financial statements

We believe that the audit evidence we have obtained is sufficient and appropriate to provide a basis for our audit opinions.

Opinions

In our opinion, the financial statements referred to above present fairly, in all material respects, the respective financial position of the governmental activities, the business-type activities, each major fund, and the remaining fund information of the City of Oxford, Georgia, as of June 30, 2017, and the respective changes in financial position, and, where applicable, cash flows thereof for the year then ended in accordance with accounting principles generally accepted in the United States of America.

Other Matters

Required Supplementary Information

Accounting principles generally accepted in the United States of America require that the Management's Discussion and Analysis on pages i-viii, the Schedule of Revenues, Expenditures, and Changes in Fund Balance – Budget and Actual – General Fund, and the Schedule of Changes in the Net Pension Liability and Related Ratios on pages 28 and 29, respectively be presented to supplement the basic financial statements. Such information, although not a part of the basic financial statements, is required by the Governmental Accounting Standards Board, who considers it to be an essential part of financial reporting for placing the basic financial statements in an appropriate operational, economic, or historical context. We have applied certain limited procedures to the required supplementary information in accordance with auditing standards generally accepted in the United States of America, which consisted of inquiries of management about the methods of preparing the information and comparing the information for consistency with management's responses to our inquiries, the basic financial statements, and other knowledge we obtained during our audit of the basic financial statements. We do not express an opinion or provide any assurance on the information because the limited procedures do not provide us with sufficient evidence to express an opinion or provide any assurance.

Other Information

Our audit was conducted for the purpose of forming opinions on the financial statements that collectively comprise the City of Oxford, Georgia's basic financial statements. The introductory section, other supplementary information and the Schedule of Projects Constructed with Special Sales Tax Proceeds, as listed in the table of contents are presented for purposes of additional analysis and are not a required part of the basic financial statements.

The other supplementary information and the Schedule of Projects Constructed with Special Sales Tax Proceeds are the responsibility of management and were derived from and relate directly to the underlying accounting and other records used to prepare the basic financial statements. Such information has been subjected to the auditing procedures applied in the audit of the basic financial statements and certain additional procedures, including comparing and reconciling such information directly to the underlying accounting and other records used to prepare the basic financial statements or to the basic financial statements themselves, and other additional procedures in accordance with auditing standards generally accepted in the United States of America. In our opinion, the other supplementary information, and the Schedule of Projects Constructed with Special Sales Tax Proceeds are fairly stated in all material respects in relation to the basic financial statements as a whole.

The introductory section has not been subjected to the auditing procedures applied in the audit of the basic financial statements and, accordingly, we do not express an opinion or provide any assurance on them.

Other Reporting Required by Government Auditing Standards

Tresdwell, Tamplin + Co.

In accordance with Government Auditing Standards, we have also issued our report dated March 1, 2018 on our consideration of the City of Oxford, Georgia's internal control over financial reporting and on our tests of its compliance with certain provisions of laws, regulations, contracts, and grant agreements and other matters. The purpose of that report is to describe the scope of our testing of internal control over financial reporting and compliance and the results of that testing, and not to provide an opinion on internal control over financial reporting or on compliance. That report is an integral part of an audit performed in accordance with Government Auditing Standards in considering City of Oxford, Georgia's internal control over financial reporting and compliance.

Madison, Georgia March 1, 2018



CITY OF OXFORD, GEORGIA Management's Discussion and Analysis For the Fiscal Year Ended June 30, 2017

MANAGEMENT'S DISCUSSION AND ANALYSIS

As management of the City of Oxford, Georgia, our discussion and analysis of the financial performance provides an overview of the city's financial activities for the year ended June 30, 2017. The intent of this discussion and analysis is to present the city's financial performance as a whole. This information should be read and considered in conjunction with the financial statements.

FINANCIAL HIGHLIGHTS

Key financial highlights for the Fiscal Year 2017 are as follows:

- The City of Oxford's combined net position totaled \$15,874,366. Of this amount, unrestricted net position of \$6,329,478 may be used to meet the city's ongoing obligations to citizens and creditors.
- ❖ Total net position increased by \$584,420 during the most recent fiscal year.
- At the close of Fiscal Year 2017, the city's governmental funds reported combined ending fund balances of \$4,929,259. Of this amount \$1,624,297 or 33% is available for spending at the government's discretion (unassigned fund balance). The balance of \$3,304,962 or 67% is available for spending according to the guidelines of the source of the funds.
- ❖ At the close of the fiscal year, the City of Oxford's assets in its major business-type activities, Electric, Water/Sewer, and Sanitation exceeded its liabilities by \$7,933,010. Of this amount, \$1,858,645, or 23% is unrestricted and available to meet the city's ongoing obligations to its customers and creditors.

OVERVIEW OF THE FINANCIAL STATEMENTS

Management's Discussion and Analysis (MD&A) serves as an introduction to the City of Oxford's basic financial statements. The city's basic financial statements include the government-wide financial statements, fund financial statements, and notes to the financial statements. The MD&A should be read and considered with the basic audited financial statements and supplementary information.

Government-Wide Financial Statements. The government-wide financial statements are designed to provide the readers with an overview of the city's finances in a manner similar to commercial enterprises (private-sector business).

The statement of net position presents information on all of the city's assets and liabilities, with the difference between the two being reported as net position. Over time, increases or decreases in net position may serve as a useful indicator of whether the financial position of the city is improving or deteriorating.

The statement of activities presents information showing how the city's net position changed during the fiscal year. All changes in net position are reported as soon as the underlying event giving rise to the change occurs, regardless of the timing of the related cash flows. Thus, revenues and expenses are reported in this statement for some items that will only result in cash flows in future periods (e.g., uncollected taxes and earned but unused vacation leave).

Both of the government-wide financial statements distinguish functions of the city that are principally supported by taxes and intergovernmental revenues (governmental activities) from other functions that are intended to recover all or a significant portion of their costs through user fees and charges (business-type activities). The governmental activities of the city include general government, judicial, public safety, public works, and culture and recreation. The business-type activities of the city include water and sewer, electric utilities and solid waste management.

Fund Financial Statements. A fund is a grouping of related accounts that is used to maintain control over resources that have been segregated for specific activities or objectives. The City of Oxford, like other local governments, uses fund accounting to ensure and demonstrate compliance with finance-related legal requirements. All of the city's funds can be divided into governmental funds and proprietary funds.

Governmental Funds. Governmental funds are used to account for essentially the same functions reported as governmental activities in the government-wide financial statements. Unlike the government-wide financial statements, governmental fund financial statements focus on near-term inflows and outflows of spendable resources, as well as on balances of spendable resources available at the end of the fiscal year. Such information may be useful in evaluating a government's near-term financing requirements.

Because the focus of governmental funds is narrower than that of the government-wide financial statements, it is useful to compare the information presented for governmental funds with similar information presented for governmental activities in the government-wide financial statements. By doing so, readers may better understand the long-term impact of the government's near-term financing decisions. Both the governmental fund balance sheet and the governmental fund statement of revenues, expenditures, and changes in fund balances provide a reconciliation to facilitate this comparison between governmental funds and governmental activities.

The City of Oxford maintains three individual major governmental funds. Information is presented separately in the governmental fund balance sheet and the governmental fund statement of revenues, expenditures, and changes in fund balances for the General Fund, the Capital Project Fund, and the SPLOST 2011 Capital Project Fund which are considered major funds.

The City of Oxford adopts an annual appropriated budget for its general fund. A budgetary comparison statement for this fund is provided to demonstrate compliance with this budget.

Proprietary Funds. The City of Oxford maintains one type of proprietary fund: Enterprise funds. Enterprise funds are used to report the same functions presented as business-type activities in the government-wide financial statements. The city uses enterprise funds to account for its solid waste management operations, water and sewer system operations and its electric utility system operations.

Proprietary funds provide the same type of information as the government-wide financial statements, only in more detail. The proprietary fund financial statements provide separate information on the Water and Sewer Fund, the Electric Utility Fund, and the Solid Waste Fund. The Water and Sewer Fund and the Electric Utility Fund are considered to be the major proprietary funds of the city.

Notes to the Financial Statements. The notes provide additional information that is essential to a full understanding of the data provided in the government-wide and fund financial statements. The notes provide information about the city's accounting policies, significant account balances and activities, material risks, obligations, commitments, contingencies and subsequent events, if any.

Other Supplementary Information. In addition to the basic financial statements and accompanying notes, this report also presents certain required supplementary information including budgetary comparisons and pension information.

GOVERNMENT-WIDE FINANCIAL ANALYSIS

The government-wide financial statements for the fiscal year ended June 30, 2017 has been prepared according to the Governmental Accounting Standards Board (G.A.S.B.) Statement 34.

As noted earlier, net position serves as a useful indicator of a government's financial condition. In the case of the City of Oxford, assets exceeded liabilities by \$15,874,366 at the close of the most recent fiscal year.

The largest portion of the city's net position \$9,314,204 or 59% reflects its investment in capital assets such as land, buildings, equipment and infrastructure (utility lines, water lines, sewer lines, streets) less any related debt used to acquire those assets that are still outstanding. The city uses these capital assets to provide services to citizens; consequently, these assets are not available for future spending. The restricted portion of the net position is \$230,684. Unrestricted net position, which may be used to meet the city's ongoing obligations to its citizens and creditors, is \$6,329,478 or 40%.

City of Oxford, Georgia Statement of Net Position

	Governmental Activities		Business-type Activities		Total	
	2016	2017	2016	2017	2016	2017
Assets:						
Current and other assets	\$ 4,741,555	\$ 5,015,855	\$ 1,570,072	\$ 1,857,179	\$ 6,311,627	\$ 6,873,034
Restricted assets-non current	-	-	577,616	388,063	577,616	388,063
Capital assets-net	2,899,718	3,239,839	6,346,421	6,111,572	9,246,139	9,351,411
Total Assets	7,641,273	8,255,694	8,494,109	8,356,814	16,135,382	16,612,508
Deferred Outflows:						
Pension	69,509	42,301	59,212	36,035	128,721	78,336
Total Assets &						
Deferred Outlfows	7,710,782	8,297,995	8,553,321	8,392,849	16,264,103	16,690,844
Liabilities:						
Long-term liabilities						
Outstanding	299,875	274,855	246,370	259,519	546,245	534,374
Other liabilities	227,631	79,119	198,262	198,050	425,893	277,169
Total liabilities	527,506	353,974	444,632	457,569	972,138	811,543
Deferred Inflows:						
Pension	1,090	2,665	929	2,270	2,019	4,935
Total Liabilities &						
Deferred Inlfows	528,596	356,639	445,561	459,839	974,157	816,478
Net Position:						
Invested in capital assets	2,899,719	3,239,839	6,346,421	6,074,365	9,246,140	9,314,204
Restricted	18,641	230,684	-	-	18,641	230,684
Unrestricted	4,263,826	4,470,833	1,761,339	1,858,645	6,025,165	6,329,478
Total net position	\$ 7,182,186	\$ 7,941,356	\$ 8,107,760	\$ 7,933,010	\$ 15,289,946	\$ 15,874,366

City of Oxford, Georgia Changes in Net Assets

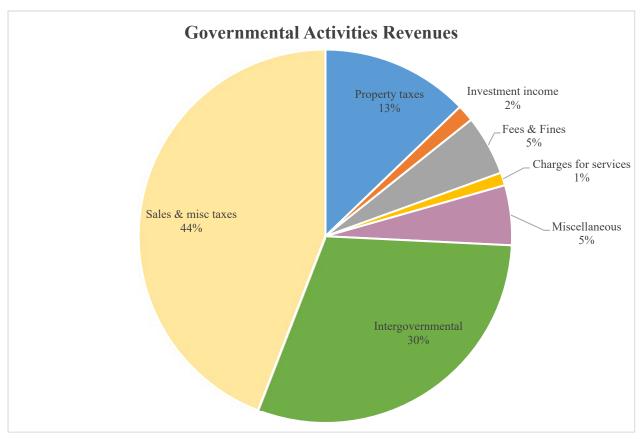
	Governmen	tal Activities	Business-typ	e Activities	To	tal
	2016	2017	2016	2017	2016	2017
Revenues						
Program revenues:						
Charges for services	\$ 142,898	\$ 123,749	\$ 3,204,747	\$ 3,336,756	\$ 3,347,645	\$ 3,460,505
Capital grants	329,489	353,212	-	-	329,489	353,212
General revenues:						
Property taxes	152,594	150,388	-	-	152,594	150,388
Other taxes	500,590	528,735	-	-	500,590	528,735
Investment earnings	10,813	17,133	5,288	1,821	16,101	18,954
Miscellaneous	-	1,543	-	-	-	1,543
Total revenue	1,136,384	1,174,760	3,210,035	3,338,577	4,346,419	4,513,337
Expenses:						
General government	730,529	729,254	-	-	730,529	729,254
Judicial	11,342	11,879	-	-	11,342	11,879
Public Safety	343,764	369,971	-	-	343,764	369,971
Public Works	289,650	353,494	-	-	289,650	353,494
Culture and recreation	836	836	-	-	836	836
Water and Sewer	-	-	576,866	618,664	576,866	618,664
Electric	-	-	1,832,010	1,769,961	1,832,010	1,769,961
Solid Waste	-	-	75,473	74,858	75,473	74,858
Total Expenses	1,376,121	1,465,434	2,484,349	2,463,483	3,860,470	3,928,917
Increase (decrease) in net						
position before transfers	(239,737)	(290,674)	725,686	875,094	485,949	584,420
Transfers	1,334,404	1,049,844	(1,334,404)	(1,049,844)		
Increase (decrease) in						
net position	1,094,667	759,170	(608,718)	(174,750)	485,949	584,420
Net position-beginning	6,087,519	7,182,186	8,716,478	8,107,760	14,803,997	15,289,946
Prior Period Adjustment		-	-	-	-	-
Net position-ending	\$ 7,182,186	\$ 7,941,356	\$ 8,107,760	\$ 7,933,010	\$ 15,289,946	\$ 15,874,366

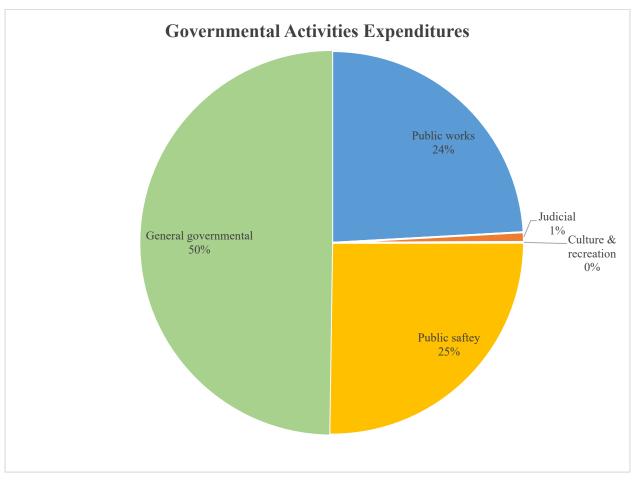
At the end of the current fiscal year, the city reported positive balances in all three categories of net position, both the government as a whole, and the separate governmental and business-type activities.

Governmental Activities. Governmental activities increased the city's net position by \$759,170.

Revenues. \$679,123, collected in general tax revenues, made up approximately 97% of the city's total general governmental revenues. The city received \$353,212 in special purpose sales tax monies which are reflected as capital contributions. During the current fiscal year, Governmental Activities transfers in totaled \$1,049,844.

Expenses. The total expenses for governmental activities were \$1,465,434. The largest single expenditure activity is in general government which totaled \$729,254 or 50%. Public Safety accounted for \$369,971 or 25% of all expense in governmental activities. Public Safety consists of the police department. Public works accounts for \$353,494 or 24% of all expense in governmental activities.





Business-Type Activities. Business-type activities decreased the City of Oxford's net position by \$174,750. The Electric Department, the largest of the city's three business-type activities, accounted for 72% of the expenses and 71% of the revenues among business-type activities.

Revenues.

Water and sewer revenues were \$820,617. Electric revenues were \$2,368,736. Solid Waste revenues were \$147,403. Water and sewer revenue is derived from the sale of water and sewer services to the citizens of the city and tap fees. Electric revenue is derived from the sale of electricity to the citizens of the city by means of user fees. Solid waste revenue is derived from the provision of solid waste services to the citizens.

Expenses.

Water and Sewer expenses were \$618,664. Electric expenses were \$1,767,811. Solid waste expenses were \$74,858. Business—Type Activities transfers out totaled \$1,257,052.

FINANCIAL ANALYSIS OF CITY FUNDS

As noted earlier, the City of Oxford employs fund accounting to ensure and demonstrate compliance with finance related legal requirements.

Governmental Funds. The focus of the City of Oxford's governmental funds is to provide information on near term inflows, outflows, and balances of spendable resources. Such information is useful in assessing the city's financing requirements. In particular, unassigned fund balance may serve as a useful measure of a government's net resources available for spending at the end of the fiscal year.

As of the end of the current fiscal year, the city's governmental funds reported combined ending fund balances of \$4,929,259. Of this amount \$1,624,297 constitutes unassigned fund balance, which is available for spending at the government's discretion. The remainder of fund balance \$3,304,962 is set aside which may only be used within the guidelines of each fund.

The General Fund is the chief operating fund of the city. At the end of the current fiscal year, unassigned fund balance in the General Fund was \$1,624,297. As a measure of the General Fund's liquidity, it may be useful to compare both unassigned fund balance and total fund balance to total fund expenditures. Total Fund Balance was \$1,655,485. Total Expenditures are \$1,176,672. Unassigned fund balance represents approximately 140% of total General Fund expenditures.

Proprietary Funds. The city's proprietary funds provide the same type of information found in the government-wide financial statements, but in more detail.

Unrestricted net position of the Water and Sewer Fund at June 30, 2017 amounted to \$601,257; those of the Electric Fund amounted to \$1,090,469; and those of the Solid Waste Fund amounted to \$166,919. The total decrease in Water and Sewer net position was \$148,839; the decrease in Electric net position was \$98,456; and the increase in Solid Waste net position was \$72,545.

GENERAL FUND BUDGETARY HIGHLIGHTS

The City spent \$81,228 less than the total budgeted expenditures. No department exceeded budgeted amounts.

Budgeted revenues exceeded actual revenues by \$24,186.

Capital Assets and Debt Administration

Capital Assets. The City of Oxford's investment in capital assets for its governmental and business-type activities as of June 30, 2017 amounts to \$9,314,204 (net of accumulated depreciation). This investment in capital assets includes land, infrastructure, buildings and improvements, equipment, furniture and vehicles, and construction in progress.

The City continues to receive monies from the 2011 special purpose sales tax referendum. These funds are maintained, as required by Georgia law, in a separate 2011 SPLOST capital projects fund. The City expends these tax monies and other funding sources for water and sewer improvements.

The City maintains a long-term strategic capital assets plan and, in addition to the special purpose sales tax fund, uses a separate capital projects fund to pay for acquisitions and improvements. Use of such a capital asset plan and the capital projects fund aids the City in developing its infrastructure while lessening the need to borrow funds in the future.

Major capital asset events during the current fiscal year include the following:

- The City spent \$285,209 for the master plan.
- The City spent \$11,530 on George Street Trail.
- The City spent \$42,305 for a police car.
- The City spent \$33,950 on the pedestrian crosswalk.
- The City spent \$93,910 for the city park.

In fiscal year 2017, the City recognized \$139,058 in depreciation for the governmental activities and \$277,306 in depreciation for the business-type activities.

City of Oxford, Georgia **Capital Assets** (net of depreciation)

	Governmen	tal Activities	Business-type Activities To		otal	
	2016	2017	2016	2017	2016	2017
Land	\$ 632,601	\$ 930,569	\$ -	\$ -	\$ 632,601	\$ 930,569
Construction in progress	162,880	244,345	-	42,457	162,880	286,802
Land improvements	119,615	123,212	-	-	119,615	123,212
Infrastructure	-	-	5,805,085	5,618,898	5,805,085	5,618,898
Building	1,859,146	1,837,976	540,190	449,926	2,399,336	2,287,902
Equipment	44,153	29,938	(374)	-	43,779	29,938
Vehicles	81,324	73,799	1,519	290	82,843	74,089
Total	\$ 2,899,719	\$ 3,239,838	\$ 6,346,421	\$ 6,111,571	\$ 9,246,139	\$ 9,351,410

Long-Term Debt. At the end of the current fiscal year, the city had no total outstanding loans. Compensated absences in Governmental activities and Business-type activities totaled \$27,433.

Readers should refer to the notes to the financial statements for more detail on capital assets and long-term debt activity.

City of Oxford, Georgia **Outstanding Debt**

	Governmen	tal Activities	Business-tyl	pe Activities	To	tal
	2016	2017	2016	2017	2016	2017
Compensated Absences GEFA Note Payable	\$ 16,964	\$ 21,199	5,372	\$ 6,234 37,208	\$ 22,336	\$ 27,433 37,208
Total	\$ 16,964	\$ 21,199	\$ 5,372	\$ 43,442	\$ 22,336	\$ 64,641

ECONOMIC FACTORS FY2017

City of Oxford management, responding to citizen wishes, has elected to keep property taxes low and to utilize proprietary funds to supplement its General Fund.

The city is a member of the Municipal Electric Authority of Georgia (MEAG) and earnings from the electric utility fund are used to supplement the general fund. Long range planning has assured the city of an adequate supply of electric power for the foreseeable future.

The city's water and sewer fund also contributes to the city's general fund. City management has secured contracts for future water and sewer capacity that will serve the city's needs for many years into the future. Utilizing SPLOST funds, the city has upgraded much of its water system, including replacement of two major water lines. Approximately two thirds of the city's residents are on the city sewer system and the city has implemented a program to increase that number each year.

Prior to privatizing its solid waste operations, the city was reporting a net loss in that fund. Since privatization, the solid waste program has had operating income for fiscal years 2016 and 2017 of \$71,301 and \$72,545 respectively.

The largest industry and employer in Oxford is Oxford College of Emory University. It is significant to note that the College is in the middle of a ten-year building and remodeling program with a total value of about \$114 million. In January 2017, Oxford College completed the construction of a new Dining Hall. Immediately following the construction of the Dining Hall, the college began an \$11.5 million-dollar renovation of Pierce Hall, an academic building. The renovation was completed in December 2017. Two residence halls, Haygood Hall and Jolly Residential Center, also received renovations totaling \$1.1 million. Oxford College has plans for street improvements and major renovations to two more buildings on the campus. These projects should start in 2018.

Overall the city is well managed by a dedicated staff and a mayor and council committed to sound fiscal policy, cooperative intergovernmental planning, and transparency in all its actions.

REQUESTS FOR INFORMATION

This financial report is designed to provide a general overview of the City of Oxford's finances for all those with an interest in our government's finances. Questions concerning this report or requests for additional information may be addressed to:

The Office of the City Manager City of Oxford 110 West Clark Street Oxford, GA 30054

Basic Financial Statements



City of Oxford, Georgia Statement of Net Position June 30, 2017

	Governmental Activities	Business-type Activities	Total
ASSETS			
Cash and cash equivalents	\$ 4,884,575	\$ 1,096,732	\$ 5,981,307
Investments	-	312,133	312,133
Receivables	5,440	406,875	412,315
Due from other governments	94,652	99	94,751
Inventories	-	33,000	33,000
Restricted assets-noncurrent	-	388,063	388,063
Other assets	31,188	8,340	39,528
Capital assets			
Capital assets, not being depreciated	1,174,914	42,457	1,217,371
Capital assets, net of accumulated depreciation	2,064,925	6,069,115	8,134,040
Total capital assets	3,239,839	6,111,572	9,351,411
Total assets	8,255,694	8,356,814	16,612,508
DEFERRED OUTFLOWS OF RESOURCES			
Deferred outflows related to pensions	42,301	36,035	78,336
Total assets and deferred outflows	8,297,995	8,392,849	16,690,844
LIABILITIES			
Accounts payable and accrued expenses	79,119	190,910	270,029
Due from other governmental agencies	-	7,140	7,140
Long-term liabilities			
Portion due or payable within one year:			
Compensated absences	2,120	623	2,743
Portion due or payable after one year:			
Bonds, capital leases and contracts	-	37,207	37,207
Compensated absences	19,079	5,611	24,690
Net pension liability	253,656	216,078	469,734
Total liabilities	353,974	457,569	811,543
DEFERRED INFLOWS OF RESOURCES			
Deferred inflows related to pensions	2,665	2,270	4,935
Total liabilities and deferred inflows	356,639	459,839	816,478
NET POSITION			
Invested in capital assets	3,239,839	6,074,365	9,314,204
Restricted for:	, , , , , , , , ,	, ,	, , ,
Capital projects	230,684	-	230,684
Unrestricted	4,470,833	1,858,645	6,329,478
Total net position	\$ 7,941,356	\$ 7,933,010	\$ 15,874,366

For the Year Ended June 30, 2017 City of Oxford, Georgia Statement of Activities

		Pı	Program Revenues		Net (I	Net (Expense) Revenue and	e and
		Fees, Fines and Charges for	Operating Grants and	Capital Grants and	Cha Governmental	Changes in Net Position al Business-Type	tion
Activities:	Expenses	Services	Contributions	Contributions	Activities	Activities	Total
Governmental:							
General government	\$ 729,254	\$ 62,746	· •	- ~	\$ (666,508)		\$ (666,508)
Judicial	11,879	•	ı		(11,879)	1	(11,879)
Public safety	369,971	61,003	•	i	(308,968)	1	(308,968)
Public works	353,494	1		353,212	(282)	1	(282)
Culture and recreation	836	•			(836)	1	(836)
Total governmental activities	1,465,434	123,749	·	353,212	(988,473)	1	(988,473)
Business-tyne activities:							
Water & Sewer Fund	618,664	820,617	1	,	ı	201,953	201.953
Electric Fund	1,769,961	2,368,736	ı	1		598,775	598,775
Solid Waste Fund	74,858	147,403	•	i	1	72,545	72,545
Total business-type activities	2,463,483	3,336,756		,		873,273	873,273
Total primary government	3,928,917	3,460,505	'	353,212	(988,473)	873,273	(115,200)
	General revenues:						
	Laxes Deposity to	Xes Dromanty towas laxiad for general minnoses	January La		150 388		150 388
	Sales tax	ies, ievieu ioi genera	ai puiposes		332.280	1 1	332.280
	Franchise and	nd business taxes			196,455	1	196,455
	Investment earnings	mings			17,133	1,821	18,954
	Miscellaneous				41	1	41
	Gain on the sale	le of capital assets			1,502	1	1,502
	Transfers				1,049,844	(1,049,844)	•
	Total general	al revenues & transfers	ers		1,747,643	(1,048,023)	699,620
	Change in net position	osition			759,170	(174,750)	584,420
	Net position - beginning	ginning			7,182,186	8,107,760	15,289,946
	Net position - ending	ıding			\$ 7,941,356	\$ 7,933,010	\$ 15,874,366

The accompanying notes are an integral part of these financial statements.

City of Oxford, Georgia Balance Sheet Governmental Funds June 30, 2017

	General Fund	Capital Project Fund	SPLOST 2011 Capital Project Fund	Total Governmental Funds
ASSETS				
Cash	\$ 1,649,309	\$ 3,086,861	\$ 148,405	\$ 4,884,575
Taxes receivable, net	5,440	-	-	5,440
Due from other funds	-	24,754	-	24,754
Due from other governments	36,243	-	58,409	94,652
Prepaid	31,188		<u> </u>	31,188
Total assets	\$ 1,722,180	\$ 3,111,615	\$ 206,814	\$ 5,040,609
LIABILITIES				
Accounts payable	\$ 28,796	\$ 44,655	\$ -	\$ 73,451
Due to other funds	24,754	-	-	24,754
Other accrued expenses	7,787		<u> </u>	7,787
Total liabilities	61,337	44,655	-	105,992
DEFERRED INFLOWS OF RESOURCES				
Unavailable property taxes	5,358	-	-	5,358
Total deferred inflows	5,358	-	-	5,358
FUND BALANCES				
Nonspendable:				
Prepaid items	31,188	-	-	31,188
Restricted:				
Capital outlay	-	23,870	206,814	230,684
Committed:				
Capital outlay	-	3,043,090	-	3,043,090
Assigned:				
Unassigned	1,624,297			1,624,297
Total fund balances	1,655,485	3,066,960	206,814	4,929,259
Total liabilities, deferred inflows				
and fund balances	\$ 1,722,180	\$ 3,111,615	\$ 206,814	\$ 5,040,609

City of Oxford, Georgia Reconciliation of the Governmental Funds Balance Sheet to the Statement of Net Position June 30, 2017

Total fund balances for governmental funds (Exhibit 3)	\$ 4,929,259
Amounts reported for governmental activities in the Statement of Net Position are different because:	
Capital assets used in governmental activities are not financial resources and therefore are not reported in the fund financial statement, but are reported in the governmental activities Statement of Net Position.	3,239,839
Some liabilities, (such as Compensated Absences), are not due and payable in the current period and are not included in the fund financial statement, but are included in the governmental activities of the Statement of Net Position.	(19,079)
Some of the City's taxes will be collected after year end, but are not available soon enough to pay for the current period's expenditures, and therefore are reported as deferred revenue in the funds.	5,358
Deferred outflows and inflows of resources are not due and payable in the current period and therefore are not reported in the funds. These deferred outflows and inflows of resources consist of pension related experience differences, assumptions changes and contributions.	39,636
Long-term liabilities applicable to the City's governmental activities are not due and payable in the current period and accordingly are not fund liabilities. Interest on long-term debt is not accrued in governmental funds, but rather is recognized as an expenditure when due. All liabilities - both current and long-term are reported in the statement of net positon.	(252 (50)
Net pension liability Total net position of governmental activities (Exhibit 2)	\$ 7,941,356

City of Oxford, Georgia Statement of Revenues, Expenditures, and Changes in Fund Balances Governmental Funds For the Year Ended June 30, 2017

	General Fund	Capital Project Fund	SPLOST 2011 Capital Project Fund	Total Governmental Funds
Revenues				
Property taxes	\$ 150,330	\$ -	\$ -	\$ 150,330
Sales and miscellaneous taxes	517,535	-	-	517,535
Fines and forfeitures	61,003	-	-	61,003
Licenses and permits	11,200	-	-	11,200
Intergovernmental	-	53,870	299,342	353,212
Charges for services	1,923	-	-	1,923
Investment income	10,073	7,060	-	17,133
Miscellaneous	60,865	=	<u> </u>	60,865
Total revenues	812,929	60,930	299,342	1,173,201
Expenditures				
Current:				
General government	636,117	9,295	-	645,412
Judicial	11,882	-	-	11,882
Public safety	312,399	-	-	312,399
Public works	216,274	30,775	-	247,049
Capital outlay		585,477		585,477
Total expenditures	1,176,672	625,547		1,802,219
Excess (deficiency) of revenues				
under expenditures	(363,743)	(564,617)	299,342	(629,018)
Other financing sources (uses):				
Transfers in	610,465	649,940	-	1,260,405
Transfers (out)	(388)	(40,173)	(170,000)	(210,560)
Sale of general capital assets	1,502	-	-	1,502
Total other financing sources (uses)	611,579	609,767	(170,000)	1,051,347
Net changes in fund balance	247,836	45,150	129,342	422,329
Fund balance - beginning	1,407,649	3,021,810	77,472	4,506,931
Fund balance - ending	\$ 1,655,485	\$ 3,066,960	\$ 206,814	\$ 4,929,260

City of Oxford, Georgia Reconciliation of the Statement of Revenues, Expenditures, and Changes in Fund Balances of Governmental Funds to the Statement of Net Activities For the Year Ended June 30, 2017

Net change in fund balances - total governmental funds (Exhibit 4)	\$	422,329
The change in <i>net position</i> reported for governmental activities in the statement of activities is different because:		
Governmental funds report capital outlays as expenditures. However, in the statement of activities the cost of those assets is allocated over their estimated		
useful lives and reported as depreciation expense. This is the amount by which		
capital outlay exceeded depreciation in the current period.		340,121
Pension expenditures represent contributions to the pension plan made during the fiscal year and are reported in the funds. Pension expense represents the change in the pension		
liability and any amortization of differences in projected and actual earnings, changes in		
assumptions, changes in the benefits or differences between expected and actual experience.		470
The statement of activities reports pension expense.		472
Governmental funds defer all tax revenues not collected within 60 days of year end.		
However, the statement of activities uses the accrual method and, thus, the entire amount		
is recognized as revenue, regardless of the collection date. This is the net difference		
of the current year deferral (\$5,357) from the prior year deferral (\$5,300).		59
Under the modified accrual basis of accounting used in the governmental funds,		
expenditures are not recognized for transactions that are not normally paid with		
expendable available financial resources. In the statement of activities,		
however, which is presented on the accrual basis, expenses and liabilities are		
reported regardless of when financial resources are available. This adjustment		(2.011)
combines the net change of the compensated absences account.		(3,811)
Change in not negition of agreemental activities (Euhihit 2)	•	750 170
Change in net position of governmental activities (Exhibit 2)	<u> </u>	759,170

City of Oxford, Georgia Statement of Net Position Proprietary Funds June 30, 2017

		Business-T	ype Activities	
	M	ajor	Nonmajor	
	Water &	Electric	Solid Waste	
	Sewer Fund	Fund	Fund	Total
ASSETS				
Current assets:				
Cash and cash equivalents	\$ 510,291	\$ 438,361	\$ 148,080	\$ 1,096,732
Investments	=	312,133	=	312,133
Accounts receivable, net	117,319	264,527	25,029	406,875
Due from other funds	41,020	- -	- -	41,020
Due from other governments	10	89	=	99
Inventories	-	33,000	=	33,000
Prepaid expenses	1,660	6,680	=	8,340
Total current assets	670,300	1,054,790	173,109	1,898,199
Non-current assets:				
Restricted assets:				
Cash	-	153,922	=	153,922
Investments	-	234,141	=	234,141
Capital Assets:		,		,
Construction in progress	42,457	_	_	42,457
Infrastructure	7,401,305	1,471,047	-	8,872,352
Buildings	-	1,122,394	_	1,122,394
Equipment and furniture	20,843	192,290	_	213,133
Less Accumulated depreciation	(2,779,790)	(1,358,974)	_	(4,138,764)
Total non-current assets	4,684,815	1,814,820		6,499,635
Total assets	5,355,115	2,869,610	173,109	8,397,834
DEFERRED OUTFLOWS OF RESOURCES				
Deferred outflows related to pensions	_	36,035	_	36,035
Total assets and deferred outflows	5,355,115	2,905,645	173,109	8,433,869
LIABILITIES				
Current liabilities:				
Accounts payable	26,347	5,655	6,190	38,192
Utility deposits payable from restricted	41,101	110,445	- -	151,546
Due to other funds	· =	41,020	=	41,020
Due to other governments	-	7,140	=	7,140
Other accrued expenses	262	910	=	1,172
Compensated absences	133	490	-	623
Total current liabilities	67,843	165,660	6,190	239,693
Non-current liabilities:				
Compensated absences	1,200	4,411	-	5,611
Bonds, notes and loans payable	37,207	-	=	37,207
Net pension liability	· =	216,078	=	216,078
Total non-current liabilities	38,407	220,489		258,896
Total liabilities	106,250	386,149	6,190	498,589
DEFERRED INFLOWS OF RESOURCES	,	,	-,	,
Deferred inflows related to pensions	_	2,270	_	2,270
Total liabilities and deferred inflows	106,250	388,419	6,190	500,859
NET POSITION	,—- +		- ,	
Invested in capital assets	4,647,608	1,426,757	-	6,074,365
Unrestricted	601,257	1,090,469	166,919	1,858,645
Total net position	\$ 5,248,865	\$ 2,517,226	\$ 166,919	\$ 7,933,010
Town not position	\$ 0, 2 .0,000	¥ =,517,220	Ψ 100,717	+ ,,,,,,,,,,,,,,,,,,,,,,,,,,,,,,,,,,,,,

The accompanying notes are an integral part of these financial statements.

City of Oxford, Georgia Statement of Revenues, Expenses and Changes in Fund Net Position Proprietary Funds June 30, 2017

Business-Type Activities

			ype Activities	
	Ma	ajor	Nonmajor	
	Water &	Electric	Solid Waste	
	Sewer Fund	Fund	Fund	Total
REVENUES				
Charges for services	\$ 774,283	\$ 2,368,736	\$ 147,045	\$ 3,290,064
Tap fees	45,725	_	-	45,725
Miscellaneous	690	-	358	1,048
Total operating revenues	820,698	2,368,736	147,403	3,336,837
OPERATING EXPENSES				
Cost of sales and services	294,371	1,362,008	-	1,656,379
Personal services	46,554	174,317	-	220,871
Contractual services	59,208	91,885	74,399	225,492
Other supplies and expenses	32,344	48,481	459	81,284
Depreciation	186,186	91,120	-	277,306
Total operating expenses	618,663	1,767,811	74,858	2,461,332
Operating income (loss)	202,035	600,925	72,545	875,505
NON-OPERATING REVENUES (EXPENSES)				
Interest and investment revenue	-	1,821	-	1,821
Miscellaneous revenue	(81)	-	-	(81)
Gain (loss) on sale of asset	-	(2,150)	-	(2,150)
Total non-operating revenue (expenses)	(81)	(329)		(410)
Income (loss) before transfers	201,954	600,596	72,545	875,095
Transfers in	207,207	-	-	207,207
Transfers (out)	(558,000)	(699,052)	-	(1,257,052)
Income (loss) before special items	(148,839)	(98,456)	72,545	(174,750)
Change in net position	(148,839)	(98,456)	72,545	(174,750)
Total net position - beginning	5,397,704	2,615,682	94,374	8,107,760
Total net position - ending	\$ 5,248,865	\$ 2,517,226	\$ 166,919	\$ 7,933,010


City of Oxford, Georgia Statement of Cash Flows Proprietary Funds For the Year Ended June 30, 2017

	Ma	jor	Nonmajor	
	Water &	Electric	Solid Waste	
	Sewer Fund	Fund	Fund	Totals
Cash flows from operating activities:				
Cash received from customers	\$ 814,264	\$ 2,367,934	\$ 142,170	\$ 3,324,368
Cash payments to employees for services	(46,272)	(173,877)	-	(220,149)
Cash payments to suppliers	(396,924)	(1,475,759)	(74,858)	(1,947,541)
Net cash provided (used) by operating activities	371,068	718,298	67,312	1,156,678
Cash flows from noncapital financing activities:				
Transfer (to) from other funds	(110,793)	(699,052)	-	(809,845)
Due (to) from other governments	21,168	(2,177)	-	18,991
Net cash provided (used) by noncapital				
financing activities	(89,625)	(701,229)		(790,854)
Cash flows from capital and related financing activitie	es:			
Acquisition and construction of capital assets	(42,457)	-	_	(42,457)
Principal paid on notes payable	37,129	-	-	37,129
Contributed/transfers other funds	(240,000)	-	-	(240,000)
Net cash used by capital and				
related financing activities	(245,328)			(245,328)
Cash flows from investing activities				
Proceeds from sale of investments	-	196,625	-	196,625
Net investment income		1,821		1,821
Net cash provided by investing activities	-	198,446	-	198,446
Net increase (decrease) in cash and cash equivalents	36,115	215,515	67,312	318,942
Cash and cash equivalents - beginning	474,176	376,768	80,768	931,712
Cash and cash equivalents - ending	\$ 510,291	\$ 592,283	\$ 148,080	\$ 1,250,654
Unrestricted cash	510,291	438,361	148,080	\$ 1,096,732
Restricted cash	-	153,922	_	153,922
Total cash	\$ 510,291	\$ 592,283	\$ 148,080	\$ 1,250,654

City of Oxford, Georgia Statement of Cash Flows Proprietary Funds For the Year Ended June 30, 2017

	Major			No	onmajor			
	V	Vater &]	Electric		Solid Waste		
	Se	wer Fund		Fund		Fund		Totals
Reconciliation of operating income to net								
cash provided (used) by operating activities:								
Operating income (loss)	\$	202,035	\$	600,925	\$	72,545	\$	875,505
Adjustments to reconcile operating income								
to net cash provided by operating activities:								
Depreciation		186,186		91,120		-		277,306
Changes in assets and liabilities:								
(Increase) decrease in accounts receivable		(6,436)		11,521		(5,233)		(148)
(Increase) decrease in prepaid expenses		(818)		32		-		(786)
(Increase) decrease in inventory		-		4,554		-		4,554
Increase (decrease) in compensated absences		20		842		-		862
Increase (decrease) in accounts payable		(10,180)		9,714		-		(466)
Increase (decrease) in accrued expenses		262		-		-		262
Increase (decrease) in intergovernmental payable		-		(8)		-		(8)
Increase (decrease) in net pension liability		-		(402)		-		(402)
Net cash provided (used) by operating activities	\$	371,068	\$	718,298	\$	67,312	\$	1,156,679

Notes to the Financial Statements



Note 1: Summary of Significant Accounting Policies

A. Reporting Entity

The City of Oxford was incorporated under the laws of the State of Georgia on December 23, 1839 and operates under a mayor-council form of government. The Mayor and a six-member council govern the City and are elected for four-year terms. The Mayor and the Council all serve on a part-time basis. The Mayor and Council appoint a City Manager who is responsible for the daily operations of the City.

The financial statements of City of Oxford, Georgia (the City) have been prepared in conformity with generally accepted accounting principles (GAAP) as applied to governmental units. The Governmental Accounting Standards Board (GASB) is the accepted standard-setting body for establishing governmental accounting and financial reporting principles.

In conformity with generally accepted accounting principles, as set forth in GASB Statement No. 14 (as amended), *The Financial Reporting Entity*, the financial statements of the reporting entity include those of City of Oxford (the primary government) and its component units.

Discretely Presented Component Units –Based on the GASB criteria, the City has no entities that qualify as discretely presented component units.

Blended Component Units - Based on the GASB criteria, the City has no entities that qualify as blended component units.

B. Basis of Presentation, Basis of Accounting

Basis of Presentation

Government-wide Statements: The statement of net position and the statement of activities display information about the primary government (the City) and its component units. These statements include the financial activities of the overall government. Eliminations have been made to minimize the double counting of internal activities. These statements distinguish between the *governmental* and *business-type* activities of the City. Governmental activities generally are financed through taxes, intergovernmental revenues and other nonexchange transactions. Business-type activities are financed in whole or in part by fees charged to external parties. Fiduciary funds nor component units that are fiduciary in nature are included in the government-wide statements.

The statement of activities presents a comparison between direct expenses and program revenues for the different business-type activities of the City and for each function of the City's governmental activities. Direct expenses are those that are specifically associated with a program or function and, therefore, are clearly identifiable to a particular function. Indirect expense allocations that have been made in the funds have been reversed for the statement of activities. Program revenues include (a) fees, fines and charges paid by the recipients of goods or services offered by the programs and (b) grants and contributions that are restricted to meeting the operational or capital requirements of a particular program. Revenues that are not classified as program revenues, including all taxes, are presented as general revenues. The City first uses restricted assets for expenses incurred for which both restricted and unrestricted assets are available. The City may defer the use of restricted assets based on a review of the specific transaction.

Fund Financial Statements: The fund financial statements provide information about the City's funds. Separate statements for each fund category – governmental and proprietary – are presented. The emphasis of fund financial statements is on major governmental and enterprise funds, each displayed in a separate column. All remaining governmental and enterprise funds are aggregated and reported as nonmajor funds.

Proprietary fund operating revenues, such as charges for services, result from exchange transactions associated with the principal activity of the fund. Exchange transactions are those in which each party receives and gives up essentially equal values. Nonoperating revenues, such as subsidies and investment earnings, result from nonexchange transactions or ancillary activities. Operating expenses include the cost of sales and services, administrative expenses and depreciation on capital assets. Nonoperating expenses include, but are not limited to, interest payments and transfers.

Note 1: Summary of Significant Accounting Policies, continued

B. Basis of Presentation, Basis of Accounting, continued

The City reports the following major governmental funds:

General Fund – This is the City's primary operating fund. It accounts for all financial resources of the general government, except those required to be accounted for in another fund.

Capital Project Fund – The city has chosen to create a fund that will provide funds for future capital investments.

SPLOST 2011 Fund – The city cooperates with the County in a Special Purpose Local Option Sales Tax. This fund is used to acquire or construct the projects to be completed under the SPLOST referendum.

The City reports the following major enterprise funds:

Electric Fund – This fund accounts for the operation, maintenance and development of the City's electrical system.

Water and Sewer Fund – This fund accounts for the operation, maintenance and development of the City's water and sewer system.

The City reports the following non-major enterprise funds:

Solid Waste Fund – This fund accounts for the operation and maintenance of the City's sanitation system.

Measurement Focus, Basis of Accounting

Government-wide and Proprietary Fund Financial Statements – The government-wide and proprietary fund financial statements are reported using the accrual basis of accounting, and the economic resources measurement focus. Revenues are recorded when earned and expenses are recorded at the time liabilities are incurred, regardless of when the related cash flows take place. Nonexchange transactions are transactions in which the City gives (or receives) value without directly receiving (or giving) equal value in exchange. Nonexchange transactions include property taxes, grants, entitlements, and donations. On an accrual basis, revenue from property taxes is recognized in the fiscal year for which the taxes are levied. Revenue from grants, entitlements and donations is recognized in the fiscal year in which all eligibility requirements have been satisfied.

Governmental Fund Financial Statements – Governmental funds are reported using the current financial resources measurement focus and the modified accrual basis of accounting. Under this method, revenues are recognized when measurable and available. The City considers all tax revenues reported in the governmental funds to be available if the revenues are collected within sixty days after year-end. Property taxes, sales taxes, insurance premium tax, franchise taxes, licenses and interest are considered to be susceptible to accrual. Expenditures are recorded when the related fund liability is incurred, except for principal and interest on general long-term debt, claims and judgments and compensated absences, which are recognized as expenditures to the extent they have matured. General capital asset acquisitions are reported as expenditures in governmental funds. Proceeds of general long-term debt and acquisitions under capital leases are reported as other financing sources.

C. Budgets and Budgetary Accounting

The City follows these procedures in establishing budgetary data reflected in the financial statements:

- 1. Prior to July 1, the Treasurer and the Council Budget Committee prepare a proposed budget for the fiscal year commencing July 1.
- 2. The City Manager and Council Budget & Finance Committee submit the proposed budget to the Mayor and Council.
- 3. Public hearings are held to obtain taxpayers' comments.
- 4. The budget is legally enacted through the passage of a resolution.

Note 1: Summary of Significant Accounting Policies, continued

C. Budgets and Budgetary Accounting, continued

- 5. All revisions to the budget must be submitted to the City Council for approval.
- 6. The budget is prepared and adopted on a basis consistent with generally accepted accounting principles. An annual budget is adopted for the General Fund, of which the legal level of budgetary control is the department level. An operating budget is prepared for each Enterprise Fund for planning, control, cost allocation, and evaluation purposes. Budgetary amounts are not formally integrated into the Enterprise Fund general ledgers. The Capital Project Funds operate under a project-length budget.
- 7. Budgetary appropriations lapse at the end of the fiscal year.

D. Encumbrances

The City does not use encumbrance accounting, under which purchase orders, contracts, and other commitments for the expenditure of moneys are recorded in order to reserve that portion of the applicable appropriation.

E. Deposits and Investments

Cash consists of demand and interest-bearing deposits held in banks. All deposits with financial institutions must be collateralized in an amount equal to 110% of uninsured deposits. In lieu of a surety bond, a depository of public funds may pledge as collateral any one or more of the securities as enumerated in OCGA 50-17-59.

Investments - Georgia law authorizes local governments to invest in the following types of obligations:

- Obligations of the State of Georgia or any other states;
- Obligations issued by the United States;
- Obligations fully insured or guaranteed by the United States government or governmental agency;
- Obligations of any corporation of the United States Government;
- Prime bankers' acceptances;
- The State of Georgia Local Government Investment Pool;
- Repurchase agreements; and
- Obligations of other political subdivisions of the State of Georgia.

For purposes of the statement of cash flows, cash and cash equivalents include all highly liquid investments with original maturities of three months or less.

Investments consist of certificates of deposit and are recorded at cost, which approximates market value.

Restricted assets consist of cash and/or investments that are only internally restricted for future use.

F. Receivables and Payables

All trade and property tax receivables are shown net of an allowance for uncollectibles, when material.

G. Property Tax Calendar

Property taxes attach as an enforceable lien on property as of January 1. City property tax revenues are recognized when levied to the extent that they result in current receivables. The County bills and collects property taxes for the City.

Property taxes are levied by July 15 of each year. The assessed values are an approximation of market value as determined by the Newton County Tax Commissioner. Tax bills are mailed and are due in two equal payments, October 20 and December 20. All payments are delinquent and subject to collection efforts pursuant to the O.C.G.A. on December 21. Taxes receivable at June 30, 2017 amounted to \$5,440 while unavailable property tax revenue totaled \$5,358.

Note 1: Summary of Significant Accounting Policies, continued

H. Inventory and Prepaid Items

Inventory is valued at cost. Inventory in the electric fund consists of expendable supplies held for consumption. The cost is recorded as an expenditure at the time individual inventory items are used.

Certain payments to vendors reflect costs applicable to future accounting periods and are recorded as prepaid items.

I. Capital Assets

Capital assets, which include property, plant, equipment and infrastructure assets (roads, bridges, sidewalks and similar items), are reported in the applicable governmental or business-type activities columns in the government-wide financial statements. Property, plant and equipment, except for infrastructure, with individual costs that equal or exceed \$5,000 are recorded as capital assets. Infrastructure with an individual cost that is equal to or exceeds \$100,000 is recorded as a capital asset. Capital assets are recorded at cost or estimated historical cost if purchased or constructed. Donated capital assets are recorded at their estimated fair value at the date of donation. The cost of normal maintenance and repairs that do not add to the value of the asset or materially extend assets' lives are not capitalized.

Major outlays for capital assets and improvements are capitalized as projects are constructed. Interest incurred during the construction phase of capital assets of business-type activities, net of related interest earned, is included as part of the capitalized value of the assets constructed.

Property, plant and equipment of the primary government are depreciated using the straight-line method over the following estimated useful lives:

	Estimated		Estimated
Asset Class	Useful Lives	Asset Class	Us eful Lives
Infrastructure	15-99	Heavy machinery & vehicles	3-15
Building and improvements	20-50	Equip, furniture & fixtures	5-10
Water & sewer distribution	20-50	Computer equipment	5-7

Pursuant to GASB Statement No. 34, Phase 3 governments are not required to report major general infrastructure assets retroactively. As a result, the governmental activities column in the government-wide financial statements does not reflect those infrastructure asset projects completed before December 31, 2003. However, they do reflect those assets that were either completed during the fiscal year or considered construction in progress at year end.

J. Accumulated Unpaid Vacation, Sick Pay, and Other Employee Benefit Amounts

The liability for compensated absences reported in the government-wide and proprietary fund statements consists of unpaid, accumulated annual vacation and compensated time accrued. No liability is recorded for nonvesting accumulating rights to receive sick pay benefits. It is the City's policy to permit employees to accumulate vacation benefits of 160 hours to be used the next calendar year.

K. Deferred Outflows/Inflows of Resources

In addition to assets, the statement of net position will sometimes report a separate section for deferred outflows of resources. This separate financial statement element, deferred outflows of resources, represents a consumption of net position that applies to a future period(s) and so will not be recognized as an outflow of resources (expense) until then. The Council has deferred outflows of resources related to pensions.

In addition to liabilities, the statement of net position will sometimes report a separate section for deferred inflows of resources. This separate financial statement element, deferred inflows of resources, represents an acquisition of net position that applies to a future period(s) and so will not be recognized as an inflow of resources (revenue) until that time. The Council has deferred inflows of resources related to pensions.

Note 1: Summary of Significant Accounting Policies, continued

L. Fund Equity

As of June 30, 2011, the City adopted GASB Statement No. 54 Fund Balance Reporting and Governmental Fund Type Definitions in an effort to improve the consistency in reporting fund balance components, enhance fund balance presentation, improve the usefulness of fund balance information, and clarify the definitions of the governmental fund types. As a result of the implementation, the governmental funds now report the following five categories of fund balance: Nonspendable, Restricted, Committed, Assigned, and Unassigned.

Nonspendable – amounts that cannot be spent either because they are in nonspendable form or because they are legally or contractually required to be maintained intact.

Restricted – amounts that can be spent only for specific purposes because of constitutional provisions or enabling legislation or because of constraints that are externally imposed by creditors, grantors, contributors, or the laws or regulations of other governments.

Committed – amounts that can be used only for specific purposes determined by a formal action of City Council. City Council is the highest level of decision-making authority for the City. Commitments may be established, modified, or rescinded only through ordinances or resolutions approved by City Council.

Assigned – amounts that do not meet the criteria to be classified as restricted or committed but that are intended to be used for specific purposes. Through resolution, the City Council has authorized the City manager to assign fund balances.

Unassigned – all other spendable amounts.

Under a net flow assumption, when an expenditure is incurred for purposes for which both restricted and unrestricted fund balance is available, the City considers restricted funds to have been spent first. Under a fund balance flow assumption, when an expenditure is incurred for which committed, assigned, or unassigned fund balances are available, the City considers amounts to have been spent first out of committed funds, then assigned funds, and finally unassigned funds, as needed, unless the City has provided otherwise in its commitment or assignment actions.

In the general fund, the City strives to maintain an unassigned fund balance to be used for unanticipated emergencies of approximately 35-50% of the actual GAAP basis expenditures and other financing sources and uses.

Note 2: Stewardship, Compliance and Accountability

A. Excess of expenditures over appropriations in individual departments:

There were no departments that had expenditures in excess of appropriations as of year-end.

B. Deficit fund balance

All funds of the City reported positive fund balances at June 30, 2017.

Note 3: Deposits and Investments

Total deposits and investments as of year end are summarized as follows:

Amounts as presented on the entity wide statement of net position: Cash and cash equivalents 5,981,307 Investments 312,133 Restricted cash and cash equivalents 153,922 234,141 Restricted investments Total 6,681,503 Cash deposited with financial institutions 6,447,362 Investments in the Municipal Competitive Trust 234,141 6,681,503

Credit Risk - Georgia law authorizes local governments to invest in the following types of obligations:

- Obligations of the State of Georgia or any other states;
- Obligations issued by the United States;
- Obligations fully insured or guaranteed by the United States government or governmental agency;
- Obligations of any corporation of the United States Government;
- Prime bankers' acceptances;
- The State of Georgia Local Government Investment Pool;
- Repurchase agreements; and
- Obligations of other political subdivisions of the State of Georgia.

The City has no investment policy that would further limit its investment choices. As of June 30, 2017, the City had \$1,532,195 invested in Georgia Fund 1. Georgia Fund 1, created by *O.C.G.A. 36-83-8*, is a stable net asset value investment pool which follows Standard and Poor's criteria for AAAf rated money market funds. However, Georgia Fund 1 operates in a manner consistent with Rule 2a-7 of the Investment Company Act of 1940, but is not considered to be a 2a-7 like pool. The pool is not registered with the SEC as an investment company. The pool is managed by the Office of the State Treasurer. Its primary objectives are safety of capital, investment income, liquidity and diversification while maintaining principal (\$1.00 per share value). Net asset value is calculated weekly to ensure stability. The pool distributes earnings (net of management fees) on a monthly basis and determines participant's shares sold and redeemed based on \$1.00 per share.

At year end, the City had the following investments:

Investment	Credit Risk	Maturities	Fair	-	
Municipal Competitive Trust - Short-term	Not rated	451 days	\$	312,133	
Municipal Competitive Trust - Intermediate Total	Not rated	1.46 years	\$	234,141 546,274	-
Georgia Fund 1 ***	AAAf	26 days		1,532,195	***

*** Georgia Fund 1 has a maturity of less than 90 days and, therefore, has been included in cash balance for financial reporting purposes.

The maturties of the City's investment in Georgia Fund 1 is calculated based on a weighted average maturity of the investments held in the respective fund.

Note 3: Deposits and Investments, continued

	Level 1	Level 2	Level 3	Fair Value
Investments measured at fair value				
Georgia Fund 1	-	-	=	\$ 1,532,195

The City's investment in Georgia Fund 1 is not classified within the fair value hierarchy because it represents an external investment pool for which fair value is measured using a fair value per share methodology.

Custodial Credit Risk – Deposits. This is the risk that in the event of a bank failure, the City's deposits may not be returned to it. All the City's deposits are covered by a combination of federal depository insurance and securities pledged by the financial institution as collateral to protect the deposits of the City as required under state law. Therefore, the City has no custodial credit risk for its deposits. The City does not have a deposit policy for custodial credit risk. The City's investments in the Municipal Competitive Trust were not rated.

Custodial Credit Risk – Investments. Custodial credit risk is the risk that, in the event of the failure of the counterparty, the City will not be able to recover the value of its investments or collateral securities that are in the possession of an outside party. The City has no policy on custodial credit risk on investments. The risk factors for the Municipal Competitive Trust and the Flexible Trust Account are discussed below.

Municipal Competitive Trust – MEAG Power formed a trust known as the "Municipal Competitive Trust" for the benefit of its Participants (which includes the City of Oxford, Georgia along with 46 other cities and counties) and has funded the Competitive Trust with certain monies which had been accumulated in MEAG Power reserves, including certain rate stabilization monies and sums from the debt service reserves which were released following a successful effort to obtain bondholder consent to amend the Project One and General Resolution Projects Resolutions. Surety bonds were substituted for the debt service reserves to preserve the security of the Funds in the bondholders, thus allowing the accumulated debt service reserves to be transferred to the Competitive Trust. Funds in the Competitive Trust will be invested and reinvested, and will be available to reduce future power supply costs of the Participants to meet retail competition.

Discretionary funds from the Participants were deposited in the Flexible Trust Account, which is part of the Municipal Competitive Trust established by MEAG and represents an involuntary participation external investment pool that is not registered with the S.E.C. as an investment company. The City of Oxford, Georgia has recorded investments in the Trust as investments in the Electric Fund at fair market value, which consisted of unrestricted investments of \$312,133 and restricted investments of \$234,141 at the balance sheet date. Fair market value is determined based on the fair value of the underlying portfolio calculated daily with earnings distributed monthly. The fair value of the position in the external investment pool is the daily value of the pool shares. The Municipal Competitive Trust permits the investment of funds in direct obligations of the United States Government, certain government agencies if guaranteed by the United States Government, direct and general obligations of states, certain Federal Agency discount notes and repurchase agreements collateralized by securities which would otherwise be permissible under the laws of the State of Georgia.

Under the above parameters, investments are made in mortgage and derivative securities. These securities principally include agency-issued mortgages, collateralized mortgage obligations, principal-only strips and interest only securities that are required to repay 100% of their principal investment at maturity. The yield on derivative securities is based on cash flows received as determined by a specified formula or index, and/or cash flows from principal repayments on underlying mortgages. Therefore, the rate of return and market value of these securities may be sensitive to changes in their respective index or formula and /or in prepayment on mortgages, which may result from changing interest rates. At June 30, 2017, the average remaining terms of the investments in collateralized mortgage obligations is approximately three years.

MEAG Power and therefore the City of Oxford, Georgia to the extent of its portion of the Trust Accounts, is exposed to credit and market risk relating to its investments. Credit risk arises when an entity is unable to recover its investments either by an inability to withdraw the funds through nonperformance of a counterparty or an inability to recover collateral. Market risk could affect the investments adversely when either the value of items purchased or the value of underlying collateral declines.

Note 3: Deposits and Investments, continued

As of June 30, 2017, MEAG Power and the City of Oxford, Georgia were not exposed to any known economic losses due to these risks, nor were these investments rated.

Derivative Financial Instruments. Derivative financial instruments are used principally in the management of interest rate exposure and include interest rate swap transactions. Derivative financial instruments are not held or issued for trading purposes. The counterparties to derivative transactions are major financial institutions with either high investment grade credit ratings or agreements to collateralize their note position.

Swap transactions are accrued to interest expense for the difference between the agreed upon fixed and floating rates. Options are recorded at fair value based on the estimated amount that would be received or paid to terminate the options at the reporting date based on broker quotes. Options are revalued and marked to market.

MEAG Power and the City's portion of the Trust Accounts will be exposed to less variable rate exposure if the counterparty to the swap transaction defaults or if the swap is terminated. Any termination of the swap agreements may also result in MEAG Power through the appropriate trust account making or receiving a settlement payment.

Note 4: Receivables

Receivables as of year-end for the government's individual major funds and the nonmajor funds, including applicable allowances for uncollectible accounts, are as follows:

			2011				Nonmajor	
		General	SPLOST		Electric	Water &	Solid Waste	
Receivables:	_	Fund	Fund	_	Fund	Sewer Fund	Fund	Total
Accounts	\$	- 5	-	\$	294,914 \$	130,219 \$	27,864 \$	452,997
Taxes		5,440	-		-	-	-	5,440
Intergovernmental		36,243	58,409		89	10	-	94,751
Other	_			_				-
Gross receivables		41,683	58,409		295,003	130,229	27,864	553,188
Less: allowance for								
uncollectibles	_			_	(30,387)	(12,900)	(2,835)	(46,122)
Net total receivables	\$	41,683	58,409	\$	264,616 \$	117,329 \$	25,029 \$	507,066

Note 5: Capital Assets

Capital asset activity for the year ended June 30, 2017 was as follows:

Governmental Activities:	Beginning	_	Increases		Decreases		Ending
Capital assets not being depreciated:							
Construction in progress	\$ 162,880	\$	81,465	\$	=	\$	244,345
Land	609,111	_	321,458				930,569
Total capital assets not being depreciated	771,991		402,923		-		1,174,914
Capital assets being depreciated:							
Site improvements	222,850		33,950		-		256,800
Buildings	2,281,733		-		=		2,281,733
Equipment	391,411		-		31,190		360,221
Vehicles	246,405	_	42,305		21,921		266,789
Total capital assets being depreciated	3,142,399		76,255	_	53,111		3,165,543
Less accumulated depreciation for:							
Site improvements	79,745		53,843		=		133,588
Buildings	422,587		21,170		-		443,757
Equipment	347,258		14,215		31,190		330,283
Vehicles	165,081		49,830		21,921		192,990
Total accumulated depreciation	1,014,671		139,058		53,111		1,100,618
Total capital assets being depreciated, net	2,127,728		(62,803)	_	-		2,064,925
Governmental activities capital assets, net	\$ 2,899,719	\$	340,120	\$	-	\$ <u></u>	3,239,839

Depreciation expense for governmental activities was charged to functions as follows:

General government	\$ 56,850
Public safety	45,382
Public works	35,990
Culture & recreation	836
Total government activities depreciation expense	\$ 139,058

Business type Activities:	_	Beginning		Increases		Decreases		Ending
Electric Fund:								
Capital assets being depreciated:								
Infrastructure	\$	1,471,046	\$	=	\$	-	\$	1,471,046
Buildings		1,122,395		-		-		1,122,395
Equipment		41,424		-		-		41,424
Vehicles		150,866		-		-		150,866
Total capital assets being depreciated	_	2,785,731		-	_	-		2,785,731
Less accumulated depreciation for:								
Infrastructure		493,462		-		-		493,462
Buildings		582,205		90,264		-		672,469
Equipment		41,424		-		-		41,424
Vehicles		150,763		856		-		151,619
Total accumulated depreciation	_	1,267,854		91,120	-	-	_	1,358,974
Total electric assets								
being depreciated, net	\$	1,517,877	\$	(91,120)	\$	-	\$	1,426,757

Note 5: Capital Assets, continued

Water & Sewer Fund:	_	Beginning	_	Increases		Decreases		Ending
Capital assets not being depreciated:	_			_				_
Construction in progress	\$_	-	\$_	42,457	\$_	-	\$	42,457
Total capital assets not being depreciated		_		42,457		-		42,457
Capital assets being depreciated:								
Infrastructure		7,401,304		-		-		7,401,304
Vehicles		20,843		-		-		20,843
Total capital assets being depreciated	_	7,422,147		-		-		7,422,147
Less accumulated depreciation for:								
Infrastructure		2,573,803		186,187		-		2,759,990
Vehicles	_	19,800	_	-		-		19,800
Total accumulated depreciation	_	2,593,603		186,187		-		2,779,790
Total water/sewer assets	_		_					
being depreciated, net		4,828,544		(186,187)		-		4,642,357
Total water/sewer capital assets, net	\$	4,828,544	\$	(143,730)	\$_	-	\$	4,684,815
Total Business type activities	_				_			
capital assets, net	\$_	6,346,421	\$_	(234,850)	\$_	-	\$_	6,111,572

Note 6: Interfund Balances and Activity

Due to/from Other Funds

		Due From									
		General									
Due To	_	Fund		Fund		Total					
Capital Project Fund	\$	24,754	\$	-	\$	24,754					
Water Fund		-		41,020		41,020					
	\$	24,754	\$	41,020	\$	65,774					

Transfers to/from Other Funds

		Transfers In							
		General	Ca	pital Projects	S	Water			
Transfers Out	_	Fund	Fund		Fund		Fund		Total
General Fund	\$	-	\$	388	\$	-	\$	388	
Capital Projects		2,965		-		37,207		40,173	
SPLOST 2011		-		-		170,000		170,000	
Water Fund		300,000		258,000		=		558,000	
Electric Fund		307,500		391,552		=		699,052	
	\$	610,465	\$	649,940	\$	207,207	\$	1,467,613	

Note 6: Interfund Balances and Activity, continued

The City had interfund payables and transfers between funds (excluding SPLOST funds), that resulted from the funding and balancing of various capital projects/purchases throughout the City. Enterprise funds have payables between funds due to common accounting of deposits, and transfers as part of regular budgeted amounts. The 2011 SPLOST fund had transfers to fund water enterprise projects, as approved by voters in the 2011 SPLOST referendum.

Note 7: Claims, Judgments and Other Commitments

Grants: The City receives grant funds for various programs. Expenditures from these grants are subject to audit and the City is contingently liable to refund amounts received in excess of allowable expenditures. In the opinion of City officials, no material refunds will be required as a result of expenditures disallowed by the grantors.

Litigation: Based on the advice of the City attorney, there were no material claims outstanding against the City at June 30, 2017.

Commitments: Municipal Electrical Authority of Georgia-The City of Oxford, Georgia is one of approximately 50 participants who have entered into Power Sales Contract with the Municipal Electrical Authority of Georgia (MEAG). Under these contracts, the Authority has agreed to provide to the participants, and the participants have agreed to take from the Authority, such output and services from the various projects of the Authority as may be available for the useful life thereof. The participants are required to make payments therefore according to rates and charges established by the Authority to produce revenues sufficient to pay the Authority's cost attributable to such projects. In general, the Power Sales Contract provide that if, at any time, (i) a project is terminated prior to completion, or (ii) a project is declared by the Authority to be totally and permanently retired from service, or (iii) a project is totally, but not permanently, out of service and the Authority is unable to provide service from alternative sources, then each participant will remain liable to pay a fixed percentage referred to as an "Obligation share", of the Authority's costs attributable to such projects. In case of default by a participant under its Contracts relating to any of the various projects, such participant would remain liable to pay the greater of its obligation share of the Authority's costs attributable to such project of the amount determined to be due under the rates and charges established by the Authority.

Payments under the Power Sales Contracts are not subject to reduction whether by offset or otherwise, and will not be conditional upon the performance or nonperformance by any party of any agreement for any cause whatsoever. Each Power Sales Contract will continue in full force and effect at least until such time, not to exceed 50 years, as all bonds issued for the purpose of financing the costs of acquisition and construction of the applicable project, and notes issued for such purpose in anticipation of the bonds, have been paid or provision has been made for their payment.

City of Oxford's guarantee varies by individual projects undertaken by the Authority and approximates \$5,279,399 at June 30, 2017.

Note 8: Long-term Obligations

Long-term Obligation Activity

Changes in long-term obligations for the year ended June 30, 2017 are as follows:

		Beginning 7/1/2016	Increases		Decreases		Ending 6/30/2017		Due within
	-	//1/2010	 nicieases	-	Decreases		0/30/2017	-	one year
Governmental activities:									
Compensated absences	\$	16,964	\$ 21,151	\$	16,916	\$	21,199	\$	2,120
	\$	16,964	\$ 21,151	\$	16,916	\$	21,199	\$	2,120
Business-type activities:									
Water & sewer fund:									
Notes payable-GEFA	\$	-	\$ 37,207	\$	-	\$	37,207	\$	-
Compensated absences	_	1,314	 1,468		1,449	_	1,333		133
	\$	1,314	\$ 38,675	\$	1,449	\$	38,540	\$	133
Electric Fund:							_	-	_
Compensated absences	\$	4,059	\$ 5,284	\$	4,442	\$	4,901	\$	490
	\$	4,059	\$ 5,284	\$	4,442	\$	4,901	\$	490

Notes Payable

Georgia Environmental Facilities Authority – The City has entered an agreement to borrow \$525,000 from the Georgia Environmental Facilities Authority for the installation of sewer lines within the City. As of year end, the City had only made one draw request. Repayment will begin once all funds have been drawn down.

	Interest	Interest	Date of	Maturity						
Project	Rate %	Date	Note	Date	1	Borrowed	_	Retired	0	utstanding
Water Fund-	2016L06WQ									
	0.81%	Monthly	12/1/2016	4/1/2028	\$	37,207	\$	-	\$	37,207

Compensated absences have typically been liquidated in prior years by the fund reporting such balance, General Fund, Water & Sewer Fund or Electric Fund.

Note 9: Retirement Benefits - Pension Plans

Defined Benefit Pension Plan

The City established defined benefit pension plan for full-time employees employed at least one year. The City's defined benefit pension plan, the City of Oxford Retirement Plan, provides retirement and disability benefits to plan members and beneficiaries. The plan was frozen to new participants and nonvested employees as of October 1, 2011.

Plan Description

The City contributes to the City of Oxford Retirement Plan, which is a participating member in the Georgia Municipal Employees Benefit System (GMEBS), an agent multiple-employer public employer plan. O.C.G.A. Section 47-5-1 et. seq. assigns the authority to establish and amend the benefit provisions of the plans that participate in the GMEBS to the respective employer entities. For the City of Oxford Retirement Plan, that authority rests with the City of Oxford, Georgia. It is the responsibility of GMEBS to function as the investment and administrative agent for the City of Oxford, Georgia with respect to the pension plan.

The GMEBS issues a publicly available financial report that includes financial statements and required supplementary information. That report may be obtained by writing to Georgia Municipal Employee Benefits System, 201 Pryor Street, SW, Atlanta, GA 30303, or calling (404) 688-0472. The total payroll for employees participating in the Plan as of January 1, 2017 (the most recent actuarial valuation date) was \$214,072.

Note 9: Retirement Benefits - Pension Plans, continued

Before the plan was frozen, all employees who worked twenty hours or more per week were eligible to participate after one year of service. Elected officials are not eligible to participate. The pension benefits fully vested after 5 years in the plan. Participants become eligible to retire at age 65 with 5 years of participation in the Plan. Upon eligibility to retire, participants are entitled to an annual benefit in the amount 1.0 to 1.75% of his final average earnings in excess of a breakpoint that is determined based on age. An employee may elect early retirement at age 55 provided that he has a minimum of 10 years total credited service. Participants who have completed 5 years of credited service are eligible to designate a beneficiary to receive death benefits.

City employees are not permitted to contribute to the Plan. The City contributes the entire cost of the Plan, using the actuarial basis described in the annual valuation report.

Plan Asset Matter and Accounting Policies

The Plan's financial statements are prepared on an accrual basis, modified to include unrealized gains or losses on marketable securities owned by the Plan and increments in cash value of death benefits.

Investments in securities are valued at current market prices. Plan assets do not include any loans, notes, bonds, or other instruments or securities of the City or related parties.

Plan Membership

Retirees and beneficiaries receiving benefits	9
Terminated plan members entitled to, but not receiving benefits	6
Active plan members	 5
Total beneficiaries	20
Covered compensation for active participants	\$ 214,072

Contributions

The plan is subject to the minimum funding standards of the Public Retirement System Standards Law (O.C.G.A. Section 47-20-10). The estimated minimum annual contribution under those standards is \$48,357, which is 22.42% of covered payroll. The GMEBS Board of Trustees has adopted an actuarial funding policy that requires a different funding level than the estimated minimum annual contribution to minimize fluctuation in annual contribution amounts and to accumulate sufficient funds to secure benefits under the plan. The GMEBS funding policy is to contribute an amount equal to the recommended contribution each year, which meets the guidelines for calculating an annual required contribution. Administrative expenses are based on the total covered payroll of plan members and are added to the annual funding requirement. The plan has a measurement date of September 30 and it recognized \$73,101 of employer contributions as an increase to fiduciary net position. Between the measurement date and year-end, the City made the recommended contribution for the year of \$78,335, or 35.74% of covered payroll. Because the City made the recommended contribution for the current plan year before year-end, the City reports no outstanding payables to the plan.

Net Pension Liability

The City's total pension liability was determined based on an actuarial valuation as of January 1, 2017 and the net pension liability was measured at September 30, 2016. The valuation used Entry Age Normal liabilities calculated using ages and service amounts as of January 1, 2017 to measure the total pension liability as of September 30, 2016. The January 1, 2017 actuarial valuation determined the total pension liability using assumptions that were applied to all periods included in the measurement as follows:

Note 9: Retirement Benefits – Pension Plans, continued

Actuarial Methods and Assumptions

Investment return 7.75%

Salary increases 3.25% plus service based merit increases No cost-of-living adjustments are included in the plan or the valuation

Mortality: RP-2000, Combined Healthy Mortality Table with sex-distinct rates

set forward two years for males and one year for females

Mortality for disabled participants: RP-2000 Disabled Mortality Table with sex-distinct rates

The plan valuation assumes that the City will comply with the annual GMEBS recommended contribution for purposes of projecting the sufficiency of plan assets to pay all projected benefits. The assumptions and methods used to value the plan were approved in December 2014 based on an experience study for the period from January 1, 2010 through June 30, 2014

Discount Rate

The discount rate total pension liability and the expected rate of return on plan assets was determined using a building-block method in which expected arithmetic rates of future return for each asset class are weighted based on the expected asset allocation and then totaled to determine an expected real rate or return. The expected inflation is then added to the expected real rate of return to determine the expected return rate. The difference between the calculated expected rate and the discount rate is a margin to allow for adverse deviation. The asset allocation, estimate of arithmetic rates of return, weighted averages and the expected inflation rate follow:

Asset Class	Allocation	Long-term Expected Real Return	Long-term Expected Nominal Return
Domestic equity	45%	6.75%	10.00%
International equity	20%	7.45%	10.70%
Global fixed income	5%	3.30%	6.55%
Domestic fixed income	20%	1.75%	5.00%
Real estate	10%	4.55%	7.80%
Cash	0%	0.00%	0.00%
	100%		
Weighted average expected	return	5.50%	8.75%
Inflation expectation		3.25%	
Total expected return		8.75%	
Discount rate		7.75%	

The above calculated discount rate was used to calculate both the beginning and ending total pension liability. Because projected plan assets are sufficient to pay all projected promised benefits, the expected long-term rate of return was used to discount all projected benefit payments.

Note 9: Retirement Benefits - Pension Plans, continued

Because of the sensitivity of the calculation of the total pension liability to relatively small changes in the discount rate, the total pension liability calculated using discount rates one percentage point higher and lower than the discount rates actually used to calculate the total pension liability follows:

	Discount Rate						
	 Senstivity	/ Anal	ysis				
	6.75%		8.75%				
Total Pension Liability	\$ 1,455,883	\$	1,192,391				
Fiduciary Net Position	 843,658		843,658				
Net Pension Liability	\$ 612,225	\$	348,733				

Summary of Changes in Total Pension Liability, Fiduciary Net Position and Net Pension Liability

The changes in the total pension liability from the beginning to the ending of the year are as follows:

Summary of Changes	_	Total Pension Liability		Fiduciary Net Position		Net Pension Liability		
Beginning of year	\$	1,312,191		788,282	\$	523,909		
Service cost		9,089		-		9,089		
Interest on total pension liability		97,868		-		97,868		
Employer contributions		-		73,101		(73,101)		
Net investment income		-		86,568		(86,568)		
Benefit payments		(98,757)		(98,757)		-		
Administrative expenses		-		(5,536)		5,536		
Experience gain / loss		(7,000)		-		(7,000)		
End of year	\$	1,313,391	\$	843,658	\$	469,734		

The beginning and ending net pension liability is calculated as follows:

Calculation of Net Pension Liability

	<u>B</u>	eginning	<u>Ending</u>			
Total Pension Liability	\$	1,312,191	\$	1,313,391		
Fiduciary Net Position		788,282		843,658		
Net Pension Liability	\$	523,909	\$	469,733		
Net I chision Liability	Ψ	323,707	Ψ	707,733		

Pension Expense, Deferred Outflows Related to Pension Items and Deferred Inflows Related to Pension Items

The following schedule reconciles the pension contributions to the total pension expense reported by the City in the government-wide statements:

Pension Expense and Deferred Outflows and Inflows

Pension contributions	\$ 73,101
Change in net pension liability	(54,175)
Deferred inflow related to investment results	26,685
Deferred inflow resulting from experience losses	7,000
Amortization of deferred outflows and inflows	26,594
Pension expense	\$ 79,205

Note 9: Retirement Benefits - Pension Plans, continued

The unamortized deferred outflows and inflows related to pension items are as follows:

	0	eferred utflows es ources	Deferred Inflows of Resources		
Pension contributions paid after the					
measurement date and before year-end	\$	78,336	\$	-	
Differences between expected and actual					
experience		-		3,500	
Change of assumptions		-		=	
Net difference between projected and actual					
earnings on Plan investments				1,435	
	\$	78,336	\$	4,935	

The pension contributions paid after the measurement date will be recognized as a part of pension expense next year. The City amortizes the differences between expected and actual experience and the changes of assumptions to pension expense equally over a closed three year amortization period. The differences between projected and actual investment are amortized to pension expense over a closed five year amortization period. The effect of amortizing deferred outflows of resources will be to increase pension expense and the effect of amortizing deferred inflows of resources will be to decrease pension expense in future years. The expected amortization of the City's current deferred outflows and inflows to pension expense over the next five years is:

Year ended June 30,	-	Experience Difference		ımption nange	Investment Results Difference		
2018	\$	(3,500)	\$	-	\$	(508)	
2019		-		-		(508)	
2020		-		-		4,919	
2021		-		-		(5,338)	
2022				-		<u> </u>	
	\$	(3,500)	\$	-	\$	(1,435)	

Defined Contribution Pension Plan

Beginning October 1, 2011, the City froze the Defined Benefit Plan to new employees, and instead offered retirement benefits through a Deferred Compensation, and Defined Contributions Plan. The Plan was created under the Internal Revenue Code Sections 457 and 401(a). The Plan is administered by the Georgia Municipal Association (GMA), an independent third party, with mayor and council as governing authority approving all provisions and amendments. All employees who work at least 40 hours per week are eligible to participate in the Plan. The City Council provides for the benefits and funding policy through City ordinance and maintains the authority to change the policy.

Under the terms of the plan, employees may defer a portion of their salary through voluntary contributions to the Plan. The City will contribute a matching amount equal to 50% of the employee's contributions to the 457 Deferred Compensation Plan for the first 2% of compensation, then a nonmatching 4% of base salary contribution. Employee contributions are vested 100% at the time of contribution. Employer contributions are fully vested after five (5) years of service. Amounts held in the Plan are not available to the employee until termination, retirement, death or unforeseeable emergency. During the fiscal year, the City contributed \$18,203 to the Plan and members made voluntary contributions of \$11,485.

The City has no fiduciary relationship with the Plans, and Plan assets are not available to the City or its general creditors. The Plans assets are held in trust by the administrator for the exclusive benefit of the participants of the plans.

Note 10: Risk Management

The City is exposed to various risks of losses related to torts, thefts of, damage to, and destruction of assets; errors and omissions; injuries to employees; and natural disasters. The City carries commercial insurance for these various risks with a deductible of \$1,000.

The city participates in the Georgia Municipal Association Worker's Compensation Self Insurance Fund. The City has joined together with other municipalities in the state as part of the Georgia Interlocal Risk Management Agency (GIRMA) for Workers' Compensation Self-Insurance Fund (WCSIF), a public entity risk pool currently operating as a common risk management and insurance program for member local governments. The Georgia Municipal Association operates both risk pools.

As a part of this risk pool, the city is obligated to pay all contributions and assessments as prescribed by the pools, to cooperate with the pool's agents and attorneys, to follow loss reduction procedures established by the funds, and to report as promptly as possible, and in accordance with any coverage descriptions issued, all incidents which could result in the funds being required to pay any claim of loss. The City is also to allow the pools' agents and attorneys to represent the City in any investigation, settlement discussions and all levels of litigation arising out of any claim made against the city within the scope of protection furnished by the funds.

The funds are to defend and protect the members of the funds against liability or loss as prescribed in the member governments' contracts and in accordance with the workers' compensation laws of Georgia. The funds are to pay all cost taxed against members in any legal proceeding defended by the members, all interest accruing after entry of judgment, and all expenses incurred for investigation, negotiation or defense.

Settled claims in the past three years have not exceeded the coverage.

Note 11: Joint Ventures

Northeast Georgia Regional Commission: The City of Oxford, Georgia, in conjunction with cities and counties in the 12 county Northeast Georgia area, is a member of the Northeast Georgia Regional Commission (RC). Membership in an RC is automatic for each municipality and county in the state. The Official Code of Georgia Section 50-8-34 (Georgia Planning Act of 1989) provides for the organizational structure of the RCs. Each county and municipality in the state is required by law to pay minimum annual dues to the RC. The RC Board membership includes the Chief elected official (or a designated government official) of each county, the chief elected official (or a designated government official) of each municipality, one elected or appointed municipal government official from each county (or a designee of the municipalities of the county), not less than 10 or more than 20 nonpublic members, and shall include a minority representation, the percentage of which is at least equal to the minority population of the geographic region served by the Board. Financial statements can be obtained from the Northeast Georgia Regional Commission, 305 Research Drive, Athens, GA 30601.

The Georgia Planning Act of 1989 (OCGA 50-8-34) defines RCs as "public agencies and instrumentalities of their members." Georgia laws also provide that the member governments are liable for any debts or obligations of an RC beyond its resources. (OCGA 50-8-39.1)

Note 12: Municipal Electric Authority of Georgia (MEAG) Trust

On May 3, 1999, the City approved a resolution adopting the provisions of the Municipal Competitive Trust (the "Trust").

The Trust was created by MEAG in anticipation of future deregulation of the electric industry, which will provide customers with a choice among electric suppliers for their retail electric power supply. This is expected to include customers assigned to electric systems of political subdivisions, which are wholesale power customers of MEAG, such as City of Oxford. MEAG expects that after such legislation is effective, market rates for power will result which will likely be lower for some period of time than the costs of power generated by MEAG facilities. The purpose of the Trust is to provide a means for MEAG and its wholesale customers who elect to become beneficiaries of the Trust to deposit funds to be invested at the best prudent rates of return and be applied, in accordance with the provisions of the Trust, to mitigate the change to full competition as a result of anticipated deregulation.

Note 12: Municipal Electric Authority of Georgia (MEAG) Trust, continued

The Trust creates an account for the City of Oxford, and within the account creates the following three subaccounts in which the City of Oxford participates:

1. <u>Flexible Operating Trust Account</u> – This type of subaccount may be funded from contributions by the City, from the City's Discretionary Reserve Fund with MEAG, or from other available funds.

According to Trust provisions, the City has the following withdrawal rights with respect to this fund: The City has, at any time, the right to withdraw part or all funds from the Flexible Operating Trust Account.

The balance of the account on June 30, 2017 is \$ 312,133.

2. <u>Credit Support Operating Trust Account</u> – This type of subaccount may be funded from the funds allocated to the City's account in MEAG's Rate Stabilization Reserve Fund or the City's Discretionary Reserve with MEAG, or from any other available funds. The City also has the right to borrow, if certain conditions are met, part or all of the funds in the Credit Support Operating Trust Account for the purpose of paying the cost of a capital expenditure, provided that the City executes and delivers to the Trustee a promissory note and such other documents reasonably satisfactory to MEAG in which the City agrees to repay the withdrawn amount to the Trustee.

The balance of the account on June 30, 2017 is \$ -0-.

3. <u>Reserve Funded Debt Trust</u> – This type of subaccount may be funded from contributions by MEAG from any funds it has available for such purposes.

The balance of the account on June 30, 2017 is \$234,141.

According to the original Trust provisions, the City had no right to withdraw amounts from the Reserve Funded Debt Trust Account unless MEAG consented in writing thereto, and in the event MEAG should consent to a withdrawal, the withdrawn funds must be applied to the outstanding balance of the City's current monthly billing on account of its entitlement or obligation share(s) under its Power Sales Contract(s) of MEAG's Annual Project Generation Fixed Charges. Prior to the anticipated actual deregulation date, the City shall have the right to cause the Trustee to use funds from the Credit Support Operating Trust Account to reduce, or as credit against, its monthly billings (i) to mitigate wholesale rate increases which have an impact of greater than 20% on the City's wholesale cost in any year (ii) to mitigate the adverse impact of any wholesale cost increase which results from the phase-out of special rates in any year, and (iii) to mitigate the impact of wholesale costs which exceed the system average wholesale cost by more than 20% in any year, all as set forth in a certificate of the City and MEAG.

Amendments were passed as of January 1, 2009, that allowed subsequent limited access to the Credit Support and Reserve Funded accounts.

Note 13: Major Customer

Oxford College of Emory University accounts for 44%, 22%, and 3% of the revenues of the electric, water and solid waste funds respectively.

Note 14: Net Position Restricted by Enabling Legislation

In 2011, referendums were passed providing for a 1% sales tax to be used by the City for water improvements projects, and then any excess for transportation. These funds have restrictions on the use of the remaining fund balance of \$206,814.

Note 15: Downtown Development Authority

In February 2017, the City approved a resolution activating the Downtown Development Authority of the City of Oxford (DDA) for the purpose of stimulating and sustaining economic development in downtown area. As of year end, there had been no financial activity, but the DDA will be presented in future reports as a component unit of the City of Oxford.

Required Supplemental Information



City of Oxford, Georgia Schedule of Revenues, Expenditures and Changes in Fund Balance -Budget (GAAP Basis) and Actual - General Fund For the Year Ended June 30, 2017

	Original Budget	Final Budget	Actual	Variance with Final Budget
Revenues				
Property taxes	\$ 165,900	\$ 165,900	\$ 150,330	\$ (15,570)
Sales and miscellaneous taxes	502,300	502,300	517,535	15,235
Fees and fines	70,000	70,000	61,003	(8,997)
Licenses and permits	12,000	12,000	11,200	(800)
Intergovernmental	19,000	19,000	-	(19,000)
Charges for services	5,700	5,700	1,923	(3,777)
Investment income	4,500	4,500	10,073	5,573
Miscellaneous	57,715	57,715	60,865	3,150
	837,115	837,115	812,929	(24,186)
Expenditures				
Current:				
General government	696,852	696,852	636,117	60,735
Judicial	12,300	12,300	11,882	418
Public safety	321,521	321,521	312,399	9,122
Public works	227,227	227,227	216,274	10,953
Total expenditures	1,257,900	1,257,900	1,176,672	81,228
Deficiency of revenues				
under expenditures	(420,785)	(420,785)	(363,743)	(105,414)
Other financing sources:				
Transfers in (out)	369,785	369,785	610,077	240,292
Sale of capital assets	1,000	1,000	1,502	502
Total other financing sources	370,785	370,785	611,579	240,794
Net changes in fund balance	\$ (50,000)	\$ (50,000)	247,836	\$ 135,380
Fund balance - beginning			1,407,649	
Fund balance - ending			\$ 1,655,485	

City of Oxford, Georgia Required Supplementary Information Schedule of Changes in the Net Pension Liability and Related Ratios

Changes in Total Pension Liability	Ye 2015	ear Ei	nded June 30, 2016	,	2017
·		_		_	
Total Pension Liability - beginning of year	\$ 1,236,987	\$	1,248,155	\$	1,312,191
Service cost	9,328		8,670		9,089
Interest on total pension liability Assumption change	92,223		92,996		97,868
Assumption change Benefit payments	(6,057) (94,013)		(96,414)		(98,757)
Experience gain / loss	9,687		58,784		/
Experience gain / loss	 9,087		36,764		(7,000)
Total Pension Liability - end of year	 1,248,155		1,312,191		1,313,391
Changes in Fiduciary Net Position					
Fiduciary Net Position - beginning of year	738,409		805,580		788,282
Employer contributions	82,579		75,291		73,101
Net investment income	83,720		10,090		86,568
Benefit payments	(94,013)		(96,414)		(98,757)
Administrative expense	(5,115)		(6,265)		(5,536)
Fiduciary Net Position - end of year	805,580		788,282		843,658
Net Pension Liability	\$ 442,575	\$	523,909	\$	469,734
Plan Fiduciary Net Position as a % of Total Pension Liability	64.54%		60.07%		64.24%
Covered payroll	\$ 193,484	\$	215,679	\$	214,072
Net Pension Liability as % of Covered Payroll	228.74%		242.91%		219.43%

City of Oxford, Georgia Required Supplementary Information Schedule of Contributions

				ntributions in Relation to					Contributions as Percentage of
Year Ending June 30,	Det	tuarially ermined tribution	A D	Actuarially Determined Contribution		Contribution Deficiency (Excess)	E	Covered Employee Payroll	Covered Employee Payroll
2016 2015	\$ \$	71,356 76,303	\$ \$	71,356 82,946	\$ \$	(6,643)	\$ \$	215,679 193,484	33.08% 42.87%

Additional years will be presented as the information becomes available.

City of Oxford, Georgia Notes to Required Supplementary Information June 30, 2017

Related to the Budget to Actual Comparison

Note A: Basis of Presentation

The budget is prepared and adopted on a basis consistent with generally accepted accounting principles (GAAP).

Related to the Pension Data

Note B: Valuation Date

The actuarially determined contribution rates are calculated as of January 1 of each year presented. The contributions are recorded during that year by the pension plan and the City and are paid using current financial resources directly following that year.

Note C: Methods and Assumptions Used To Determine Contribution Rates

Actuarial cost method Projected Unit Credit

Asset valuation method Sum of actuarial value at beginning of year and the cash flow during

the year plus the assumed investment return, adjusted by 10% of the amount that the value exceeds or is less than the market value at then end of year. The actuarial value is adjusted, if necessary, to be within

20% of market value.

Amortization method Closed level dollar for remaining unfunded liability

Future payroll growth 3.25% plus service based merit increases

Cost of Living Adjustments 0.00%

Investment rate of return 7.75%

Note E: Historical Data

The adoption on GASB Statement No. 68 resulted in a number of new definitions and concepts regarding measuring pension liabilities. Statement 68 introduced the concept of a total pension liability and a fiduciary net position. While the City has historical data that might be similar to these two amounts, the calculation of the amounts that the City has differ enough that presenting this information might be misleading. Accordingly, the City has not presented historical information about the changes in the total pension liability or the fiduciary net position. This information will be presented as the information becomes available over time.

Statement 68 also requires the City to present historical contribution data of its pension plan if the plan has calculated an "actuarially determined contribution". The City does not have the historical information required by Statement 68, so the required historical information is not presented. The City will present the historical information in future years as the information becomes available.

Supplemental Schedules



City of Oxford, Georgia General Fund Schedule of Revenues - Budget and Actual For the Year Ended June 30, 2017

Revenues:	riginal Sudget	Final Budget	Actual	Variand with Fin Budget	al
Taxes:					
Property taxes	\$ 166,500	\$ 166,500	\$ 151,187	\$ (15,3)	13)
Local option sales tax	338,000	338,000	332,280	(5,72	20)
Insurance premium tax	124,000	124,000	133,192	9,19	92
Franchise tax	38,300	38,300	50,820	12,52	
Pen & int on delinquent tax	1,400	1,400	386	(1,0)	14)
Total	668,200	668,200	667,865		35)
Licenses and permits:					
Business licenses	12,000	12,000	11,200	(80	00)
Total	 12,000	12,000	11,200	(80	(00)
Fines and forfeitures	 70,000	70,000	 61,003	(8,99	97)
Charges for services:					
Cemetery lot sales	4,500	4,500	1,100	(3,40	00)
Other	1,200	1,200	823	(3'	77)
Total	 5,700	5,700	1,923	(3,7	_
Intergovernmental revenues:					
State grants	19,000	49,000	-	(49,00	00)
Total	 19,000	49,000	-	(49,00	00)
Interest income:					
Investments	 4,500	 4,500	 10,073	5,57	73
Miscellaneous revenues:	 57,715	57,715	60,865	3,15	50_
Gain/Loss on Sale of Asset	 1,000	 1,000	 1,502	50	02
Total Revenues	\$ 838,115	\$ 868,115	\$ 814,431	\$ (53,68	84)

City of Oxford, Georgia General Fund

Schedule of Operating Expenditures - Budget and Actual For the Year Ended June 30, 2017

	Original Budget	Final Budget	Actual	Variance with Final Budget
GENERAL GOVERNMENT				
Executive Administration				
Personal services	\$ 37,463	\$ 37,463	\$ 37,462	\$ 1
Purchased/contracted services	13,200	13,200	13,039	161
Total executive administration	50,663	50,663	50,501	162
General Administration				
Personal services	313,588	313,588	315,204	(1,616)
Purchased/contracted services	257,000	257,000	228,902	28,098
Supplies	42,000	42,000	41,377	623
Other costs	33,601	33,601	133	33,468
Total general administration	646,189	646,189	585,616	60,573
Total General Government	696,852	696,852	636,117	60,735
JUDICIAL				
Municipal Court				
Personal services	12,300	12,300	11,882	418
Total probate court	12,300	12,300	11,882	418
Total Judicial	12,300	12,300	11,882	418
PUBLIC SAFETY				
Police				
Personal services	213,671	213,671	205,834	7,837
Purchased/contracted services	41,650	40,650	40,892	(242)
Supplies	33,700	34,700	33,022	1,678
Other costs	13,500	13,500	15,763	(2,263)
Total police	302,521	302,521	295,511	7,010
Emergency services				
Other costs	19,000	19,000	16,888	2,112
Total Emergency services	19,000	19,000	16,888	2,112
Total Public Safety	\$ 321,521	\$ 321,521	\$ 312,399	\$ 9,122

City of Oxford, Georgia General Fund Schedule of Operating Expenditures - Budget and Actual For the Year Ended June 30, 2017

	Original Budget	Final Budget	 Actual	wi	fariance ith Final Budget
PUBLIC WORKS					
Highways and Streets					
Personal services	\$ 93,627	\$ 93,627	\$ 86,325	\$	7,302
Purchased/contracted services	60,000	60,000	71,831		(11,831)
Supplies	73,600	73,600	58,118		15,482
Total highways and streets	227,227	227,227	216,274		10,953
Total Public Works	 227,227	 227,227	 216,274		10,953
Total Expenditures	\$ 1,257,900	\$ 1,257,900	\$ 1,176,672	\$	81,228

Compliance Section



Treadwell, Tamplin & Co.

Certified Public Accountants A Limited Liability Partnership

157 West Jefferson Street Madison, Georgia 30650 Ph: 706-342-1040 Fax: 706-342-1041

INDEPENDENT AUDITOR'S REPORT ON INTERNAL CONTROL OVER FINANCIAL REPORTING AND ON COMPLIANCE AND OTHER MATTERS BASED ON AN AUDIT OF FINANCIAL STATEMENTS PERFORMED IN ACCORDANCE WITH GOVERNMENT AUDITING STANDARDS

To the Mayor and City Council City of Oxford, Georgia

We have audited, in accordance with the auditing standards generally accepted in the United States of America and the standards applicable to financial audits contained in *Government Auditing Standards*, issued by the Comptroller General of the United States, the financial statements of the governmental activities, the business-type activities, each major fund, and the remaining fund information of the City of Oxford, Georgia, as of and for the year ended June 30, 2017, and the related notes to the financial statements, which collectively comprise the City of Oxford, Georgia's basic financial statements and have issued our report thereon dated March 1, 2018.

Internal Control over Financial Reporting

In planning and performing our audit, we considered City of Oxford, Georgia's internal control over financial reporting (internal control) to determine the audit procedures that are appropriate in the circumstances for the purpose of expressing our opinions on the financial statements, but not for the purpose of expressing an opinion on the effectiveness of City of Oxford, Georgia's internal control over financial reporting. Accordingly, we do not express an opinion on the effectiveness of City of Oxford, Georgia's internal control.

A *deficiency in internal control* exists when the design or operation of a control does not allow management or employees, in the normal course of performing their assigned functions, to prevent, or detect and correct, misstatements on a timely basis. A *material weakness* is a deficiency, or a combination of deficiencies, in internal control such that there is a reasonable possibility that a material misstatement of the entity's financial statements will not be prevented, or detected and corrected on a timely basis. A *significant deficiency* is a deficiency, or a combination of deficiencies, in internal control that is less severe than a material weakness, yet important enough to merit attention by those charged with governance.

Our consideration of internal control was for the limited purpose described in the first paragraph of this section and was not designed to identify all deficiencies in internal control that might be material weaknesses or significant deficiencies. Given these limitations, during our audit we did not identify any deficiencies in internal control that we consider to be material weaknesses. However, material weaknesses may exist that have not been identified.

Compliance and Other Matters

As part of obtaining reasonable assurance about whether the City of Oxford, Georgia's financial statements are free of material misstatement, we performed tests of its compliance with certain provisions of laws, regulations, contracts, and grant agreements, noncompliance with which could have a direct and material effect on the determination of financial statement amounts. However, providing an opinion on compliance with those provisions was not an objective of our audit, and accordingly, we do not express such an opinion. The results of our tests disclosed no instances of noncompliance or other matters that are required to be reported under *Government Auditing Standards*.

Purpose of this Report

The purpose of this report is solely to describe the scope of our testing of internal control and compliance and the results of that testing, and not to provide an opinion on the effectiveness of the entity's internal control or on compliance. This report is an integral part of an audit performed in accordance with *Government Auditing Standards* in considering the entity's internal control and compliance. Accordingly, this communication is not suitable for any other purpose.

Madison, Georgia

Treadwell, Tamplin + Co.

March 1, 2018

City of Oxford, Georgia Schedule of Projects Constructed With Special Sales Tax Proceeds For the Year Ended June 30, 2017

<u>Project</u>	Original	Other Funding Sources	Total Estimated Project Costs	Expenditures		
	Project Costs			Prior Years	Current Year	Total
2011 SPLOST Water & Sewer						
Improvements	\$1,233,050	\$410,000	\$1,643,050	\$ 1,484,901	\$170,000	\$ 1,654,901